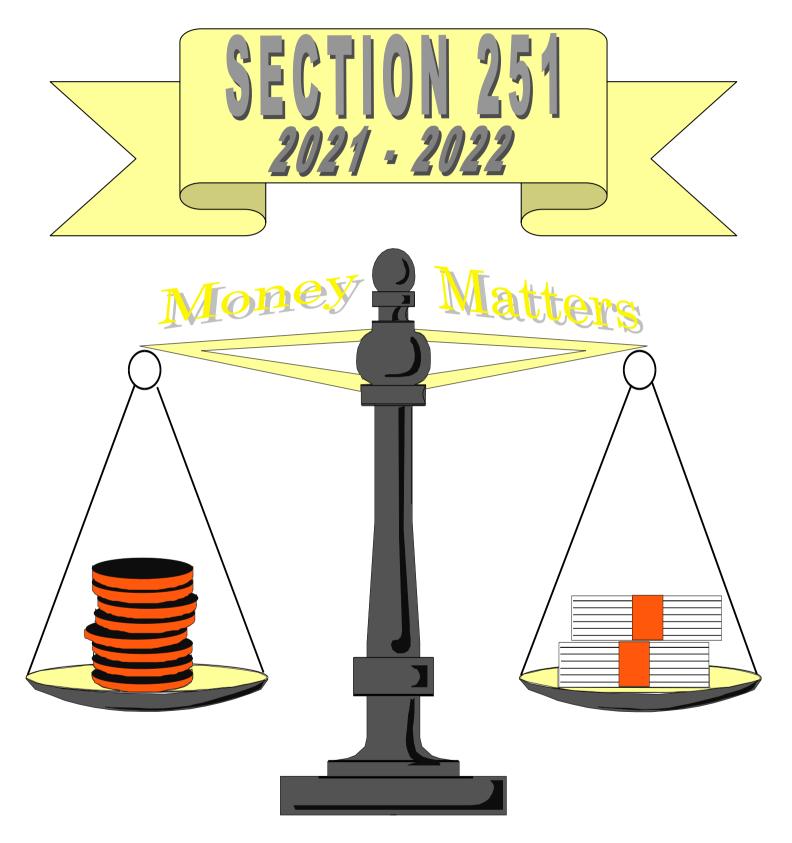
# THE SCHOOL & EARLY YEARS FINANCE (ENGLAND) REGULATIONS 2020





Strategic Business and Systems Finance Children & Young People Department Bury Council Section 251 Budget Statements 2021-2022 - Content of Tables

## Local Authority (LA) Table

Provides an overall picture of the funding being allocated to schools, the amount being spent on education centrally and the amount being spent on children's services provision, including Children's Social Care.

## Schools Tables

## Mainstream

Provides the detail of all mainstream Primary and Secondary schools & academies delegated budgets and formula factors used in their determination.

## Special

Provides the detail used in the determination of Special school budgets using the Place-Plus banded funding methodology.

## Pupil Referral Unit (PRU)

Provides the detail used in the determination of Pupil Referral Unit budget using the Place-Plus funding methodology.

## High Needs Places

Provides a summary of the number of agreed places funded in Special schools and Pupil Learning Centre establishments, together with the detail used in the determination of SEND Units in Mainstream schools.

## Early Years (EY) Table

Provides the detail of the structure and unit values used for Maintained Nursery Classes, Nursery Schools and Private Voluntary & Independent (PVI) providers funded through Bury's approved Early Years Single Funding Formula (EYSFF) for 2, 3 & 4 year olds. Includes confirmation Early Years Pupil Premium Grant (EYPPG, Central Spend Contingency and Early Years SEND Inclusion allocations.

## Funding Pro-Formas

A copy of the Statutory funding pro-forma for Mainstream schools & academies submitted to the Department for Education (DfE) for compliance and validation checks and used by the Education & Skills Funding Agency (ESFA) to confirm unit values and funding for Academies within Bury.

## **Maintained School Balances**

Schools final outturn balances for the last completed financial year with a comparative analysis to the previous financial year, highlighting schools with surplus balances above the 'Controls on Surplus Balances' maximum thresholds applicable to each sector. Balances of Academies are not recorded.

For further information regarding the tables, please contact:

## Steven Goodwin - Head of Strategic Business & Finance

3 Knowsley Place, Duke Street, Bury, BL9 0EJ

e-mail: <u>s.goodwin@bury.gov.uk</u>

# LA Table: FUNDING PERIOD (2021-22)

## **Department for Education Section 251 Financial Data Collection**

Local Authority 351 Bury

| Line   | Description   | Early      | Primary    | Secondary  | Special   | AP / PRU  | Post      | Gross       | Income | Net         |
|--------|---|------------|------------|------------|-----------|-----------|-----------|-------------|--------|-------------|
|        | Description<br>DLS BUDGET                                 | Years      | Pillidiy   | Secondary  | Special   | AF / FKU  | School    | GIUSS       | Income | Net         |
| 1.0.1  | Individual Schools Budget<br>(before Academy recoupment)  | 12,970,164 | 73,527,411 | 65,318,559 | 0         | 0         |           | 151,816,134 | 0      | 151,816,134 |
| 1.0.2  | High needs place funding within Individual Schools Budget | 72,000     | 392,000    | 90,000     | 4,889,365 | 1,449,760 |           | 6,893,125   | 0      | 6,893,125   |
| DEDEL  | EGATED ITEMS  |            |            |            |           |           |           |             |        |             |
| 1.1.1  | Contingencies   | 0          | 69,210     | 29,076     | 0         |           |           | 98,286      | 0      | 98,286      |
| 1.1.2  | Behaviour support services                                | 0          | 0          | 0          | 0         |           |           | 0           | 0      | 0           |
| 1.1.3  | Support to UPEG and bilingual learners                    | 0          | 0          | 0          | 0         |           |           | 0           | 0      | 0           |
| 1.1.4  | Free school meals eligibility                             | 0          | 11,144     | 4,894      | 0         |           |           | 16,038      | 0      | 16,038      |
| 1.1.5  | Insurance   | 0          | 0          | 0          | 0         |           |           | 0           | 0      | 0           |
| 1.1.6  | Museum and Library services                               | 0          | 0          | 0          | 0         |           |           | 0           | 0      | 0           |
| 1.1.7  | Licences/subscriptions                                    | 0          | 0          | 0          | 0         |           |           | 0           | 0      | 0           |
| 1.1.8  | Staff costs supply cover                                  | 0          | 0          | 0          | 0         |           |           | 0           | 0      | 0           |
| 1.1.9  | Staff costs supply cover - Trade Union Facilities Time    | 0          | 46,140     | 19,384     | 0         |           |           | 65,524      | 0      | 65,524      |
| 1.1.10 | School Improvement  | 0          | 0          | 0          | 0         |           |           | 0           | 0      | 0           |
| HIGH N | EEDS BUDGET   |            |            |            |           |           |           |             |        |             |
| 1.2.1  | Top up funding - maintained providers                     | 0          | 2,833,600  | 1,052,180  | 4,135,717 | 1,338,120 |           | 9,359,617   | 0      | 9,359,617   |
| 1.2.2  | Top up funding - Academies, Free Schools & Colleges       | 0          | 1,149,360  | 1,418,160  | 5,737,877 | 0         | 0         | 8,305,397   | 0      | 8,305,397   |
| 1.2.3  | Top up funding - Independent providers                    | 0          | 0          | 0          | 6,294,900 | 0         | 1,356,000 | 7,650,900   | 0      | 7,650,900   |
| 1.2.4  | Additional Targeted High Needs Funding - Mainstream       | 0          | 207,312    | 65,544     | 0         |           |           | 272,856     | 0      | 272,856     |
| 1.2.5  | SEN support services                                      | 62,840     | 623,370    | 528,430    | 81,590    | 26,770    | 0         | 1,323,000   | 0      | 1,323,000   |
| 1.2.6  | Hospital education services                               | 0          | 0          | 0          | 80,000    | 0         | 0         | 80,000      | 0      | 80,000      |
| 1.2.7  | Other Alternative Provision Services                      | 0          | 650,000    | 800,000    | 0         | 0         | 0         | 1,450,000   | 0      | 1,450,000   |

Section 251 Budget Tables 2021-2022

| Line   | Description  | Early<br>Years | Primary | Secondary | Special | AP / PRU | Post<br>School | Gross     | Income | Net       |
|--------|--|----------------|---------|-----------|---------|----------|----------------|-----------|--------|-----------|
| 1.2.8  | Support for inclusion                                    | 0              | 461,945 | 361,157   | 16,798  | 0        | 15,000         | 854,900   | 0      | 854,900   |
| 1.2.9  | Special schools and PRUs in financial difficulty         |                |         |           | 0       | 0        | 0              | 0         | 0      | 0         |
| 1.2.10 | PFI and BSF costs at Special Schools, AP / PRU & Post 16 |                |         |           | 0       | 0        | 0              | 0         | 0      | 0         |
| 1.2.11 | Direct payments (SEN and disability)                     | 0              | 0       | 0         | 300,000 | 0        | 0              | 300,000   | 0      | 300,000   |
| 1.2.12 | Carbon reduction commitment allowances (PRUs)            |                | 0       | 0         | 0       | 0        | 0              | 0         | 0      | 0         |
| 1.2.13 | Therapies and other health related services              | 0              | 75,000  | 75,000    | 0       |          | 0              | 150,000   | 0      | 150,000   |
| EARLY  | YEARS BUDGET   |                |         |           |         |          |                |           |        |           |
| 1.3.1  | Central expenditure on children under 5                  | 1,022,100      |         |           |         |          |                | 1,022,100 | 0      | 1,022,100 |
| CENTR  | AL PROVISION WITHIN SCHOOLS BUDGET                       |                |         |           |         |          |                |           |        |           |
| 1.4.1  | Contribution to combined budgets                         | 0              | 20,300  | 20,300    | 0       | 0        |                | 40,600    | 0      | 40,600    |
| 1.4.2  | School admissions  | 0              | 104,200 | 85,700    | 5,600   | 0        |                | 195,500   | 0      | 195,500   |
| 1.4.3  | Servicing of schools forums                              | 0              | 8,500   | 8,500     | 0       | 0        |                | 17,000    | 0      | 17,000    |
| 1.4.4  | Termination of employment costs                          | 0              | 0       | 0         | 0       | 0        |                | 0         | 0      | 0         |
| 1.4.5  | Falling Rolls Fund                                       | 0              | 50,000  | 50,000    | 0       | 0        |                | 100,000   | 0      | 100,000   |
| 1.4.6  | Capital expenditure from revenue (CERA)                  | 0              | 0       | 0         | 0       | 0        |                | 0         | 0      | 0         |
| 1.4.7  | Prudential borrowing costs                               | 0              | 0       | 0         | 0       | 0        |                | 0         | 0      | 0         |
| 1.4.8  | Fees to independent schools without SEN                  | 0              | 0       | 0         | 0       | 0        |                | 0         | 0      | 0         |
| 1.4.9  | Equal pay - back pay                                     | 0              | 0       | 0         | 0       | 0        |                | 0         | 0      | 0         |
| 1.4.10 | Pupil growth/ Infant class sizes                         | 0              | 50,000  | 168,625   | 0       | 0        |                | 218,625   | 0      | 218,625   |
| 1.4.11 | SEN transport  | 0              | 0       | 0         | 0       | 0        | 0              | 0         | 0      | 0         |
| 1.4.12 | Exceptions agreed by Secretary of State                  | 0              | 0       | 0         | 0       | 0        | 0              | 0         | 0      | 0         |
| 1.4.13 | Infant Class Sizes                                       | 0              | 0       | 0         | 0       | 0        | 0              | 0         | 0      | 0         |
| 1.4.14 | Other Items - National Copyright Licences, Central TPPG  | 1,519          | 94,159  | 61,130    | 103,141 | 30,583   | 0              | 290,531   | 0      | 290,531   |

| Line  | Description  | Early<br>Years | Primary    | Secondary  | Special    | AP / PRU  | Post<br>School | Gross       | Income | Net         |
|-------|--|----------------|------------|------------|------------|-----------|----------------|-------------|--------|-------------|
| CENTR | AL PROVISION WITHIN SCHOOLS BUDGET (FORMER ESG RETAIL        | NED DUTIES)    |            |            |            |           |                |             |        |             |
| 1.5.1 | Education welfare service                                    |                |            |            |            |           |                | 220,800     | 0      | 220,800     |
| 1.5.2 | Asset management   |                |            |            |            |           |                | 92,700      | 0      | 92,700      |
| 1.5.3 | Statutory/ Regulatory duties                                 |                |            |            |            |           |                | 65,500      | 0      | 65,500      |
| CENTR | CENTRAL PROVISION FUNDED THROUGH MAINTAINED SCHOOLS BUDGET   |                |            |            |            |           |                |             |        |             |
| 1.6.1 | Central support services                                     | 0              | 0          | 0          | 0          | 0         |                | 0           | 0      | 0           |
| 1.6.2 | Education welfare service                                    | 0              | 0          | 0          | 0          | 0         |                | 0           | 0      | 0           |
| 1.6.3 | Asset management   | 0              | 0          | 0          | 0          | 0         |                | 0           | 0      | 0           |
| 1.6.4 | Statutory/ Regulatory duties                                 | 0              | 0          | 0          | 0          | 0         |                | 0           | 0      | 0           |
| 1.6.5 | Premature retirement cost/ Redundancy costs (new provisions) | 0              | 0          | 0          | 0          | 0         |                | 0           | 0      | 0           |
| 1.6.6 | Monitoring national curriculum assessment                    | 0              | 0          | 0          | 0          | 0         |                | 0           | 0      | 0           |
| 1.7.1 | Other Specific Grants  | 0              | 0          | 0          | 0          | 0         | 0              | 0           | 0      | 0           |
| 1.8.1 | TOTAL SCHOOLS BUDGET<br>(before Academy recoupment)          | 14,128,623     | 80,373,651 | 70,156,639 | 21,644,987 | 2,845,233 | 1,371,000      | 190,899,133 | 0      | 190,899,133 |

| Line   | Description                          | Early<br>Years | Primary     | Secondary | Special | AP / PRU    | Post<br>School | Gross | Income | Net |
|--------|--------------------------------------|----------------|-------------|-----------|---------|-------------|----------------|-------|--------|-----|
|        | Dedicated Schools Grant (DSG) Blocks | Allocated D    | SG funding  |           | Planne  | d spend     |                |       |        |     |
| 1.8.1a | Schools                              |                | 139,599,047 |           |         | 139,025,818 |                |       |        |     |
| 1.8.1b | High Needs                           |                | 35,246,286  |           |         | 36,639,795  |                |       |        |     |
| 1.8.1c | Central School Services              |                | 952,016     | _         |         | 1,241,256   |                |       |        |     |
| 1.8.1d | Early Years                          |                | 14,064,264  |           |         | 13,992,264  |                |       |        |     |
|        | TOTAL                                |                | 189,861,613 |           |         | 190,899,133 |                |       |        |     |

#### **RECONCILIATION OF SCHOOLS BUDGET**

| 1.9.1 | Estimated Dedicated Schools Grant for 2021-22 |  |
|-------|---|--|
|-------|---|--|

- 1.9.2 Dedicated Schools Grant brought forward from 2020-21
- 1.9.3 Dedicated Schools Grant carried forward to 2022-23
- 1.9.4 Education & Skills Funding Agency (ESFA) funding
- 1.9.5 Local Authority additional contribution
- 1.9.6 Total funding supporting the Schools Budget 2021-22

| 1.10.1 Academy: recoupment from the DSG, excluding High Needs place fundin | 1.10.1 | Academy: recoupment from the DSG, excluding High Needs place funding |
|--|--------|--|
|--|--------|--|

1.10.2 Academy: recoupment from the DSG of High Needs place funding

| 189,861,613 |  |
|-------------|--|
| -20,067,144 |  |
| 21,104,664  |  |
| 0           |  |
| 0           |  |
| 190,899,133 |  |

| -59,220,552 |
|-------------|
| -4,031,834  |

| Line  | Description  | Early<br>Years | Primary    | Secondary        | Special   | AP / PRU | Post<br>School | Gross     | Income   | Net       |
|-------|--|----------------|------------|------------------|-----------|----------|----------------|-----------|----------|-----------|
| OTHER | EDUCATION AND COMMUNITY BUDGET   |                |            |                  |           |          |                |           |          |           |
| 2.0.1 | Central support services   |                |            |                  |           |          |                | 0         | 0        | 0         |
| 2.0.2 | Education welfare service  |                |            |                  |           |          |                | 35,300    | 0        | 35,300    |
| 2.0.3 | School improvement   |                |            |                  |           |          |                | 509,400   | 230,000  | 279,400   |
| 2.0.4 | Asset management - education   |                |            |                  |           |          |                | 11,400    | 0        | 11,400    |
| 2.0.5 | Statutory/ Regulatory duties - education   |                |            |                  |           |          |                | 1,265,400 | 0        | 1,265,400 |
| 2.0.6 | Premature retirement cost/ Redundancy costs  |                |            |                  |           |          |                | 0         | 0        | 0         |
| 2.0.7 | Monitoring national curriculum assessment  |                |            |                  |           |          |                | 0         | 0        | 0         |
| 2.1.1 | Educational psychology service   |                |            |                  |           |          |                | 456,200   | 87,200   | 369,000   |
| 2.1.2 | SEN administration, assessment and coordination and monitoring                         |                |            |                  |           |          |                | 641,800   | 0        | 641,800   |
| 2.1.3 | Parent partnership, guidance and information   |                |            |                  |           |          |                | 44,800    | 0        | 44,800    |
| 2.1.4 | Home to school transport: SEN transport expenditure (0 - 25)                           | 0              | 204,413    | 74,332           | 1,579,555 | 0        |                | 2,338,900 | 11,000   | 2,327,900 |
| 2.1.5 | Home to school transport (pre 16): mainstream home to school transport expenditure:    | 0              |            | 78,700           |           | 0        |                | 78,700    | 22,300   | 56,400    |
| 2.1.6 | Home to post-16 provision: SEN/ LLDD transport expenditure (aged 16-18)                |                |            | 80,200           | 0         | 0        | 0              | 80,200    | 0        | 80,200    |
| 2.1.7 | Home to post-16 provision: SEN/ LLDD transport expenditure (aged 19-25)                |                |            | 0                | 0         | 0        | 0              | 0         | 0        | 0         |
| 2.1.8 | Home to post-16 provision transport: mainstream home to post-16 transport expenditure. |                |            | 0                | 0         | 0        | 0              | 0         | 0        | 0         |
| 2.1.9 | Supply of school places  |                |            |                  |           |          |                | 35,200    |          | 35,200    |
| 2.2.1 | Other spend not funded from the Schools Budget   |                |            |                  |           |          |                | 570,000   | 0        | 570,000   |
| 2.3.1 | Young people's learning and development  |                |            | 0                | 0         | 0        |                | 0         | 0        | 0         |
| 2.3.2 | Adult and Community learning   |                |            |                  |           |          |                | 0         | 0        | 0         |
| 2.3.3 | Pension costs  |                |            |                  |           |          |                | 1,214,600 | 0        | 1,214,600 |
| 2.3.4 | Joint use arrangements   |                |            |                  |           |          |                | 0         | 0        | 0         |
| 2.3.5 | Insurance  |                |            |                  |           |          |                | 0         | 0        | 0         |
| 2.4.1 | Other Specific Grant   |                |            |                  |           |          |                | 0         | 0        | 0         |
| 2.5.1 | Total Other education and community budget   |                |            |                  |           |          |                | 7,281,900 | 350,500  | 6,931,400 |
|       | Section 251 Budget Tables 2021-2022  |                | Local Auth | nority (LA) Tabl | e         |          |                |           | Page 6 o | f 30      |

| Line   | Description  | Early<br>Years | Primary | Secondary | Special | AP / PRU | Post<br>School | Gross      | Income  | Net        |
|--------|--|----------------|---------|-----------|---------|----------|----------------|------------|---------|------------|
|        | EN'S AND YOUNG PEOPLE'S SERVICES<br>EN'S CENTRES AND EARLY YEARS   |                |         |           |         |          |                |            |         |            |
| 3.0.1  | Funding for individual Children's Centres  |                |         |           |         |          |                | 150,900    | 107,700 | 43,200     |
| 3.0.2  | Funding for local authority provided or commissioned area wide services delivered through Children's Centres |                |         |           |         |          |                | 5,400      | 0       | 5,400      |
| 3.0.3  | Funding on local authority management costs relating to Children's C   | Centres        |         |           |         |          |                | 0          | 0       | 0          |
| 3.0.4  | Other early years funding  |                |         |           |         |          |                | 0          | 0       | 0          |
| 3.0.5  | Total Children's Centres and Early Years Funding   |                |         |           |         |          |                | 156,300    | 107,700 | 48,600     |
| CHILDR | DREN LOOKED AFTER  |                |         |           |         |          |                |            |         |            |
| 3.1.1  | Residential care   |                |         |           |         |          |                | 4,280,800  | 0       | 4,280,800  |
| 3.1.2a | Fostering services (excluding fees and allowances for LA foster carers)                                      |                |         |           |         |          |                | 3,899,800  | 0       | 3,899,800  |
| 3.1.2b | 5 Fostering services (fees and allowances for LA foster carers)  |                |         |           |         |          |                | 2,485,500  | 0       | 2,485,500  |
| 3.1.3  | Adoption services  |                |         |           |         |          |                | 911,700    | 0       | 911,700    |
| 3.1.4  | Special guardianship support   |                |         |           |         |          |                | 1,070,100  | 0       | 1,070,100  |
| 3.1.5  | Other children looked after services   |                |         |           |         |          |                | 1,526,500  | 0       | 1,526,500  |
| 3.1.6  | Short breaks (respite) for looked after disabled children  |                |         |           |         |          |                | 54,400     | 0       | 54,400     |
| 3.1.7  | Children placed with family and friends  |                |         |           |         |          |                | 563,200    | 0       | 563,200    |
| 3.1.8  | Education of looked after children   | 30,000         | 42,000  | 100,000   | 28,000  |          |                | 200,000    | 0       | 200,000    |
| 3.1.9  | Leaving care support services  |                |         |           |         |          |                | 1,948,000  | 119,100 | 1,828,900  |
| 3.1.10 | Asylum seeker services children  |                |         |           |         |          |                | 683,700    | 683,700 | 0          |
| 3.1.11 | Total Children Looked After  | 30,000         | 42,000  | 100,000   | 28,000  |          |                | 17,623,700 | 802,800 | 16,820,900 |
| OTHER  | CHILDREN AND FAMILY SERVICES   |                |         |           |         |          |                |            |         |            |
| 3.2.1  | Other children and families services   |                |         |           |         |          |                | 0          | 0       | 0          |

| Line   | Description  | Early<br>Years | Primary | Secondary | Special | AP / PRU | Post<br>School | Gross     | Income  | Net       |
|--------|--|----------------|---------|-----------|---------|----------|----------------|-----------|---------|-----------|
| SAFEG  | UARDING CHILDREN AND YOUNG PEOPLE'S SERVICES                         |                |         |           |         |          |                |           |         |           |
| 3.3.1  | Social work (including LA functions in relation to child protection) |                |         |           |         |          |                | 5,964,400 | 0       | 5,964,400 |
| 3.3.2  | Commissioning and Children's Services Strategy                       |                |         |           |         |          |                | 2,129,400 | 0       | 2,129,400 |
| 3.3.3  | Local Safeguarding Children Board                                    |                |         |           |         |          |                | 332,400   | 277,100 | 55,300    |
| 3.3.4  | Total Safeguarding Children and Young People's Services              |                |         |           |         |          |                | 8,426,200 | 277,100 | 8,149,100 |
| FAMILY | FAMILY SUPPORT SERVICES  |                |         |           |         |          |                |           |         |           |
| 3.4.1  | Direct payments  |                |         |           |         |          |                | 548,400   | 0       | 548,400   |
| 3.4.2  | Short breaks (respite) for disabled children                         |                |         |           |         |          |                | 1,544,200 | 0       | 1,544,200 |
| 3.4.3  | Other support for disabled children                                  |                |         |           |         |          |                | 0         | 0       | 0         |
| 3.4.4  | Targeted family support  |                |         |           |         |          |                | 569,200   | 0       | 569,200   |
| 3.4.5  | Universal family support   |                |         |           |         |          |                | 1,462,300 | 0       | 1,462,300 |
| 3.4.6  | Total Family Support Services  |                |         |           |         |          |                | 4,124,100 | 0       | 4,124,100 |

#### SERVICES FOR YOUNG PEOPLE

| 3.5.1 | Universal services for young people |
|-------|-------------------------------------|
|-------|-------------------------------------|

- 3.5.2 Targeted services for young people
- 3.5.3 Total Services for young people

#### YOUTH JUSTICE

3.6.1 Youth justice

 778,500
 0
 778,500

 415,100
 86,100
 329,000

 1,193,600
 86,100
 1,107,500

| 417,000 | 395,000 | 22,000 |
|---------|---------|--------|
|---------|---------|--------|

| Line  | Description  | Early<br>Years     | Primary           | Secondary          | Special           | AP / PRU        | Post<br>School | Gross       | Income    | Net         |
|-------|--|--------------------|-------------------|--------------------|-------------------|-----------------|----------------|-------------|-----------|-------------|
| 4.0.1 | Capital Expenditure from Revenue (CERA) (Non-schools budget fund                           | ctions and Childr  | ren's and young   | people services)   |                   |                 |                | 0           | 0         | 0           |
| 5.0.1 | Total Schools Budget and Other education and community budg                                | get (excluding (   | CERA) (lines 1.8  | 3.1 and 2.5.1)     |                   |                 |                | 198,181,033 | 350,500   | 197,830,533 |
| 5.0.2 | Total Children and Young People's Services and Youth Justice I 3.6.1)                      | Budget (excludi    | ing CERA)(lines   | 3.0.5 + 3.1.11 + 3 | 3.2.1 + 3.3.4 + 3 | 3.4.6 + 3.5.3 + |                | 31,940,900  | 1,668,700 | 30,272,200  |
| 6     | Total Schools Budget, Other education and community budget,<br>CERA) (lines 5.0.1 + 5.0.2) | Children and Y     | oung People's     | Services and You   | th Justice Bud    | dget (excluding |                | 230,121,933 | 2,019,200 | 228,102,733 |
| 7     | Capital Expenditure (excluding CERA)   | 0                  | 0                 | 0                  | 0                 | ]               |                | 0           | 0         | 0           |
|       | RANDUM ITEMS<br>s for young people   |                    |                   |                    |                   |                 |                |             |           |             |
| 8a.1  | Substance misuse services (Drugs, Alcohol and Volatile substances)                         | ) (included in 3.5 | 5.1 and 3.5.2 abo | ove)               |                   |                 |                | 192,600     | 86,100    | 106,500     |

8a.2 Teenage pregnancy services (included in 3.5.1 and 3.5.2 above)

1,200

2,800

4,000

| Mains           | stream            | Schools & Academies Table:   |                       | Basic                          | Entitlement  |   |  | Additional Edu  | cational Needs  |   |          | School   | Factors | Sub-Total                                | <u> </u>                            |
|-----------------|-------------------|--|-----------------------|--------------------------------|--|---|--|---|---|---|----------|----------|---------|--|-------------------------------------|
| Depar<br>Data ( | rtment<br>Collect | ERIOD (2021-22)<br>for Education Section 251 Financial<br>ion<br>rity 351 Bury | Status                | Pupil<br>Numbers<br>(Oct 2020) | Age Weighted<br>Pupil Unit<br>Funding:<br>Primary £2,858<br>KS3 £3,860<br>KS4 £4,380 | Deprivation<br>based on Free<br>School Meals<br>(FSM) | Deprivation<br>based on Free<br>School Meals<br>Ever 6<br>(FSM Ever 6) | Income<br>Deprivation<br>Affecting<br>Children Index<br>(IDACI) | Low Prior<br>Attainment (Low<br>Cost High<br>Incidence SEN) | English as<br>Additional<br>Language<br>(EAL) | Mobility | Lump Sum | Rates   | Pre-Protection<br>Main School<br>Funding | Main School<br>Funding<br>Per-Pupil |
| URN             | LA Estab          | School / Academy Name  | Status                |                                | £  | £   | £  | £   | £   | £   | £        | £        | £       | £  | £                                   |
| 139999          | 3512001           | Radcliffe Primary School   | Academy               | 253                            | 793,242  | 63,269  | 79,086   | 73,406  | 88,188  | 16,914  | 8,873    | 117,800  | 4,664   | 1,245,443                                | 4,903.32                            |
| 141167          | 3512002           | Elton Community Primary School   | Academy               | 286                            | 896,301  | 47,084  | 63,825   | 38,444  | 103,767   | 14,758  | 2,565    | 117,800  | 3,433   | 1,287,977                                | 4,487.73                            |
| 141673          | 3512003           | Gorsefield Primary School  | Academy               | 315                            | 989,991  | 74,993  | 93,741   | 97,511  | 106,605   | 18,216  | 4,619    | 117,800  | 7,623   | 1,511,099                                | 4,766.87                            |
| 105287          | 3512006           | Fairfield Community Primary School   | Maintained<br>Primary | 237                            | 740,151  | 48,300  | 63,897   | 77,459  | 92,500  | 11,907  | 0        | 117,800  | 22,079  | 1,174,093                                | 4,953.98                            |
| 145560          | 3512008           | St John's Church of England Primary School, Radcliffe                          | Academy               | 190                            | 593,370  | 46,460  | 67,053   | 54,120  | 85,354  | 13,063  | 1,440    | 117,800  | 2,446   | 981,105                                  | 5,163.71                            |
| 144593          | 3512009           | Sunny Bank Primary School  | Academy               | 218                            | 680,814  | 8,740   | 13,472   | 21,685  | 56,469  | 8,291   | 0        | 117,800  | 2,473   | 909,744                                  | 4,173.14                            |
| 146308          | 3512010           | Holy Trinity Primary School  | Academy               | 206                            | 646,461  | 24,498  | 30,623   | 65,317  | 99,912  | 58,190  | 1,483    | 117,800  | 2,473   | 1,046,757                                | 5,056.80                            |
| 147159          | 3512011           | Radcliffe Hall Church of England Methodist Primary School                      | Academy               | 281                            | 883,809  | 52,813  | 67,374   | 89,664  | 129,994   | 27,685  | 6,472    | 117,800  | 2,821   | 1,378,432                                | 4,870.78                            |
| 105290          | 3512012           | Greenhill Primary School   | Maintained<br>Primary | 246                            | 771,381  | 8,776   | 13,172   | 16,743  | 54,093  | 16,740  | 0        | 117,800  | 15,033  | 1,013,736                                | 4,104.20                            |
| 105291          | 3512013           | Chantlers Primary School   | Maintained<br>Primary | 263                            | 821,349  | 17,020  | 21,275   | 28,112  | 52,600  | 1,286   | 0        | 117,800  | 15,807  | 1,075,249                                | 4,088.40                            |
| 105292          | 3512014           | Woodbank Primary School  | Maintained<br>Primary | 266                            | 833,841  | 26,319  | 35,896   | 48,429  | 77,619  | 17,314  | 0        | 117,800  | 21,451  | 1,178,669                                | 4,414.49                            |
| 105293          | 3512015           | Chesham Primary School   | Maintained<br>Primary | 317                            | 989,991  | 25,760  | 32,879   | 72,165  | 120,055   | 5,166   | 0        | 117,800  | 22,856  | 1,386,672                                | 4,374.36                            |
| 147227          | 3512016           | Yesoiday Hatorah Girls School  | Academy               | 434                            | 1,355,382  | 1,380   | 2,394  | 9,175   | 226,172   | 5,217   | 0        | 117,800  | 0       | 1,717,520                                | 3,957.42                            |
| 105294          | 3512019           | Old Hall Primary School  | Maintained<br>Primary | 191                            | 596,493  | 12,420  | 20,070   | 40,340  | 42,837  | 3,891   | 0        | 117,800  | 12,957  | 846,808                                  | 4,433.55                            |
| 105295          | 3512020           | Lowercroft Primary School  | Maintained<br>Primary | 248                            | 774,504  | 5,060   | 8,018  | 6,335   | 71,396  | 3,842   | 0        | 117,800  | 18,967  | 1,005,922                                | 4,056.14                            |
| 105296          | 3512025           | Hazlehurst Community Primary School  | Maintained<br>Primary | 210                            | 655,830  | 5,980   | 7,475  | 2,115   | 42,393  | 0   | 0        | 117,800  | 13,072  | 844,665                                  | 4,022.22                            |
| 105297          | 3512027           | Butterstile Primary School   | Maintained<br>Primary | 379                            | 1,186,740  | 41,509  | 56,901   | 77,723  | 99,445  | 24,927  | 0        | 117,800  | 34,024  | 1,639,070                                | 4,313.34                            |
| 105299          | 3512029           | Mersey Drive Community Primary School  | Maintained<br>Primary | 190                            | 596,493  | 32,369  | 40,697   | 54,349  | 83,924  | 5,628   | 0        | 117,800  | 16,332  | 947,593                                  | 4,961.22                            |
| 105300          | 3512030           | Ribble Drive Community Primary School  | Maintained<br>Primary | 200                            | 624,600  | 44,160  | 55,200   | 72,700  | 73,000  | 10,353  | 0        | 117,800  | 18,642  | 1,016,455                                | 5,082.27                            |

| Mains                            | tream                                   | Schools & Academies Table:  | Minimum Fur   | nding Level & Guara  | ntee (MFL and MFC                     | 6) Protections                                 | Central      | Sub-Total                         |                             | High Nee                               | eds Block   |   | E Y Block  | Total                                 |
|----------------------------------|---|---|---|--|---------------------------------------|--|--------------|-----------------------------------|-----------------------------|--|---|---|--|---------------------------------------|
| FUND<br>Depar<br>Data (<br>Local | ING PE<br>tment f<br>Collecti<br>Author | RIOD (2021-22)<br>for Education Section 251 Financial<br>ion<br>rity 351 Bury | Minimum Funding<br>Level (MFL) Per-<br>Pupil<br>(Excl Premises) | Minimum Funding<br>Level top-up<br>Primary £4,180<br>Secondary £5,415<br>(MFL) | Minimum Funding<br>Guarantee<br>(MFG) | National Funding<br>Formula (NFF)<br>Gains Cap | De-Delegated | Main School<br>Funding<br>2021/22 | High Needs -<br>EHCP Top Up | High Needs -<br>EHCP VOLUMES<br>Top Up | High Needs<br>Transitional<br>Minimum Funding<br>Level<br>(HNMFL) | High Needs Place<br>Plus<br>(SEN Units) | Early Years<br>(80% Upfront)<br>Subject to in-year<br>Headcount<br>variation | Total Delegated<br>Funding<br>2021/22 |
| URN                              | LA Estab                                | School / Academy Name   | £   | £  | £                                     | £  | £            | £                                 | £                           | £                                      | 1   | £                                       | £  | £                                     |
| 139999                           | 3512001                                 | Radcliffe Primary School  | 4,884.95  | 0  | 0                                     | 0  | 0            | 1,245,443                         | 73,210                      | 7,920                                  | 0   | 0                                       | 58,218   | 1,384,791                             |
| 141167                           | 3512002                                 | Elton Community Primary School  | 4,475.76  | 0  | 5,929                                 | 0  | 0            | 1,293,906                         | 70,660                      | 0                                      | 0   | 0                                       | 78,594   | 1,443,160                             |
| 141673                           | 3512003                                 | Gorsefield Primary School   | 4,742.83  | 0  | 18,715                                | 0  | 0            | 1,529,814                         | 89,450                      | 14,388                                 | 0   | 0                                       | 53,108   | 1,686,760                             |
| 105287                           | 3512006                                 | Fairfield Community Primary School  | 4,860.82  | 0  | 0                                     | 0  | -2,895       | 1,171,198                         | 62,070                      | 0                                      | 0   | 0                                       | 58,026   | 1,291,294                             |
| 145560                           | 3512008                                 | St John's Church of England Primary School, Radcliffe                         | 5,150.84  | 0  | 20,123                                | 0  | 0            | 1,001,228                         | 40,410                      | 0                                      | 0   | 0                                       | 50,574   | 1,092,212                             |
| 144593                           | 3512009                                 | Sunny Bank Primary School   | 4,161.79  | 3,969  | 0                                     | 0  | 0            | 913,713                           | 19,760                      | 0                                      | 0   | 0                                       | 0  | 933,473                               |
| 146308                           | 3512010                                 | Holy Trinity Primary School   | 5,044.85  | 0  | 4,821                                 | 0  | 0            | 1,051,578                         | 33,640                      | 0                                      | 0   | 0                                       | 52,214   | 1,137,432                             |
| 147159                           | 3512011                                 | Radcliffe Hall Church of England Methodist Primary School                     | 4,860.81  | 0  | 0                                     | 0  | 0            | 1,378,432                         | 43,720                      | 0                                      | 0   | 0                                       | 45,027   | 1,467,179                             |
| 105290                           | 3512012                                 | Greenhill Primary School  | 4,043.34  | 33,756   | 0                                     | 0  | -2,565       | 1,044,927                         | 39,520                      | 0                                      | 0   | 0                                       | 0  | 1,084,447                             |
| 105291                           | 3512013                                 | Chantlers Primary School  | 4,028.30  | 39,898   | 0                                     | 0  | -2,815       | 1,112,332                         | 49,990                      | 0                                      | 0   | 0                                       | 81,647   | 1,243,969                             |
| 105292                           | 3512014                                 | Woodbank Primary School   | 4,334.15  | 0  | 0                                     | 0  | -2,956       | 1,175,713                         | 116,810                     | 5,688                                  | 0   | 0                                       | 64,720   | 1,362,931                             |
| 105293                           | 3512015                                 | Chesham Primary School  | 4,302.26  | 0  | 303                                   | 0  | -3,450       | 1,383,524                         | 152,560                     | 55,224                                 | 0   | 0                                       | 0  | 1,591,308                             |
| 147227                           | 3512016                                 | Yesoiday Hatorah Girls School   | 3,957.42  | 96,600   | 0                                     | 0  | 0            | 1,814,120                         | 8,840                       | 0                                      | 0   | 0                                       | 0  | 1,822,960                             |
| 105294                           | 3512019                                 | Old Hall Primary School   | 4,365.71  | 0  | 4,151                                 | 0  | -2,045       | 848,914                           | 50,650                      | 12,474                                 | 0   | 0                                       | 0  | 912,038                               |
| 105295                           | 3512020                                 | Lowercroft Primary School   | 3,979.66  | 49,685   | 0                                     | 0  | -2,535       | 1,053,072                         | 46,750                      | 0                                      | 0   | 0                                       | 0  | 1,099,822                             |
| 105296                           | 3512025                                 | Hazlehurst Community Primary School   | 3,959.97  | 46,207   | 0                                     | 0  | -2,165       | 888,707                           | 32,460                      | 0                                      | 0   | 0                                       | 0  | 921,167                               |
| 105297                           | 3512027                                 | Butterstile Primary School  | 4,223.80  | 0  | 4,783                                 | 0  | -4,251       | 1,639,601                         | 94,210                      | 9,414                                  | 0   | 0                                       | 71,231   | 1,814,456                             |
| 105299                           | 3512029                                 | Mersey Drive Community Primary School   | 4,875.71  | 0  | 0                                     | 0  | -2,262       | 945,331                           | 54,760                      | 0                                      | 0   | 240,920                                 | 36,167   | 1,277,178                             |
| 105300                           | 3512030                                 | Ribble Drive Community Primary School   | 4,989.06  | 0  | 0                                     | 0  | -2,480       | 1,013,975                         | 73,730                      | 4,800                                  | 0   | 0                                       | 0  | 1,092,505                             |

| Mains                    | tream                       | Schools & Academies Table:                  |                       | Basic                          | Entitlement  |   |  | Additional Edu  | cational Needs  |   |          | School   | Factors | Sub-Total                                |                                     |
|--------------------------|-----------------------------|---|-----------------------|--------------------------------|--|---|--|---|---|---|----------|----------|---------|--|-------------------------------------|
| Depar<br>Data (<br>Local | rtment<br>Collect<br>Author | rity 351 Bury                               | Status                | Pupil<br>Numbers<br>(Oct 2020) | Age Weighted<br>Pupil Unit<br>Funding:<br>Primary £2,858<br>KS3 £3,860<br>KS4 £4,380 | Deprivation<br>based on Free<br>School Meals<br>(FSM) | Deprivation<br>based on Free<br>School Meals<br>Ever 6<br>(FSM Ever 6) | Income<br>Deprivation<br>Affecting<br>Children Index<br>(IDACI) | Low Prior<br>Attainment (Low<br>Cost High<br>Incidence SEN) | English as<br>Additional<br>Language<br>(EAL) | Mobility | Lump Sum | Rates   | Pre-Protection<br>Main School<br>Funding | Main School<br>Funding<br>Per-Pupil |
| URN                      | LA Estab                    | School / Academy Name                       | Status                | 1                              | £  | £   | £  | £   | £   | £   | £        | £        | £       | £  | £                                   |
| 105301                   | 3512032                     | Greenmount Primary School                   | Maintained<br>Primary | 248                            | 774,504  | 3,220   | 5,154  | 4,769   | 45,045  | 0   | 0        | 117,800  | 12,442  | 962,935                                  | 3,882.80                            |
| 144575                   | 3512033                     | Higher Lane Primary School                  | Academy               | 459                            | 1,433,457  | 34,960  | 43,700   | 61,895  | 125,651   | 15,417  | 0        | 117,800  | 6,656   | 1,839,536                                | 4,007.70                            |
| 147551                   | 3512035                     | Tottington Primary School                   | Academy               | 310                            | 968,130  | 19,320  | 24,150   | 8,237   | 89,057  | 3,875   | 0        | 117,800  | 4,933   | 1,235,501                                | 3,985.49                            |
| 105305                   | 3512036                     | Cams Lane Primary School                    | Maintained<br>Primary | 202                            | 630,846  | 26,220  | 33,995   | 53,495  | 56,953  | 2,584   | 0        | 117,800  | 17,365  | 939,258                                  | 4,649.79                            |
| 105306                   | 3512037                     | Heaton Park Primary School                  | Maintained<br>Primary | 379                            | 1,189,863  | 45,780  | 60,694   | 76,558  | 115,424   | 36,557  | 235      | 117,800  | 34,855  | 1,677,766                                | 4,403.59                            |
| 105307                   | 3512038                     | Park View Primary School                    | Maintained<br>Primary | 403                            | 1,258,569  | 34,960  | 53,733   | 51,260  | 130,652   | 17,347  | 0        | 117,800  | 21,580  | 1,685,901                                | 4,183.38                            |
| 105308                   | 3512039                     | Sedgley Park Community Primary School       | Maintained<br>Primary | 275                            | 858,825  | 21,620  | 36,191   | 35,293  | 140,155   | 54,018  | 0        | 117,800  | 14,940  | 1,278,841                                | 4,650.33                            |
| 105310                   | 3512041                     | Whitefield Community Primary School         | Maintained<br>Primary | 159                            | 499,680  | 38,420  | 48,025   | 55,633  | 70,080  | 23,257  | 417      | 117,800  | 15,743  | 869,055                                  | 5,431.59                            |
| 105311                   | 3512042                     | Holcombe Brook Primary School               | Maintained<br>Primary | 269                            | 843,210  | 12,004  | 15,006   | 14,523  | 76,172  | 1,258   | 0        | 117,800  | 23,337  | 1,103,310                                | 4,086.33                            |
| 105313                   | 3512045                     | Chapelfield Primary School                  | Maintained<br>Primary | 279                            | 871,317  | 41,860  | 52,325   | 87,445  | 85,965  | 5,778   | 0        | 117,800  | 20,430  | 1,282,920                                | 4,598.28                            |
| 105314                   | 3512046                     | Hollins Grundy Primary School               | Maintained<br>Primary | 211                            | 658,953  | 10,580  | 15,949   | 26,985  | 51,630  | 7,053   | 0        | 117,800  | 13,141  | 902,091                                  | 4,275.31                            |
| 144572                   | 3512047                     | East Ward Community Primary School          | Academy               | 398                            | 1,249,200  | 88,302  | 114,419  | 161,246   | 165,258   | 53,373  | 0        | 117,800  | 4,694   | 1,954,291                                | 4,885.73                            |
| 105316                   | 3512048                     | Springside Primary School                   | Maintained<br>Primary | 227                            | 708,921  | 22,080  | 29,947   | 28,035  | 61,812  | 11,054  | 0        | 117,800  | 20,174  | 999,825                                  | 4,404.51                            |
| 146932                   | 3512050                     | Unsworth Primary School                     | Academy               | 225                            | 702,675  | 13,800  | 23,786   | 26,287  | 73,659  | 645   | 0        | 117,800  | 3,528   | 962,179                                  | 4,276.35                            |
| 105321                   | 3513006                     | St Peter's Church of England Primary School | Maintained<br>Primary | 210                            | 655,830  | 29,900  | 41,043   | 68,556  | 83,000  | 19,673  | 0        | 117,800  | 18,505  | 1,034,308                                | 4,925.27                            |
| 146156                   | 3513009                     | St Thomas Church of England Primary School  | Academy               | 303                            | 946,269  | 32,660  | 40,825   | 80,496  | 124,230   | 66,531  | 0        | 117,800  | 12,484  | 1,421,295                                | 4,690.74                            |

| Mains                    | tream                      | Schools & Academies Table:                  | Minimum Fu  | nding Level & Guara  | ntee (MFL and MFC                     | 6) Protections                                 | Central      | Sub-Total                         |                             | High Nee                               | eds Block   | _                                       | E Y Block  | Total                                 |
|--------------------------|----------------------------|---|---|--|---------------------------------------|--|--------------|-----------------------------------|-----------------------------|--|---|---|--|---------------------------------------|
| Depar<br>Data (<br>Local | rtment<br>Collect<br>Autho | rity 351 Bury                               | Minimum Funding<br>Level (MFL) Per-<br>Pupil<br>(Excl Premises) | Minimum Funding<br>Level top-up<br>Primary £4,180<br>Secondary £5,415<br>(MFL) | Minimum Funding<br>Guarantee<br>(MFG) | National Funding<br>Formula (NFF)<br>Gains Cap | De-Delegated | Main School<br>Funding<br>2021/22 | High Needs -<br>EHCP Top Up | High Needs -<br>EHCP VOLUMES<br>Top Up | High Needs<br>Transitional<br>Minimum Funding<br>Level<br>(HNMFL) | High Needs Place<br>Plus<br>(SEN Units) | Early Years<br>(80% Upfront)<br>Subject to in-year<br>Headcount<br>variation | Total Delegated<br>Funding<br>2021/22 |
| URN                      | LA Estab                   | School / Academy Name                       | £   | £  | £                                     | £  | £            | £                                 | £                           | £                                      |   | £                                       | £  | £                                     |
| 105301                   | 3512032                    | Greenmount Primary School                   | 3,832.63  | 86,147   | 0                                     | 0  | -2,515       | 1,046,567                         | 21,520                      | 0                                      | 0   | 0                                       | 0  | 1,068,087                             |
| 144575                   | 3512033                    | Higher Lane Primary School                  | 3,993.20  | 85,740   | 0                                     | 0  | 0            | 1,925,276                         | 104,190                     | 0                                      | 0   | 267,000                                 | 0  | 2,296,466                             |
| 147551                   | 3512035                    | Tottington Primary School                   | 3,969.58  | 65,231   | 0                                     | 0  | 0            | 1,300,733                         | 57,610                      | 0                                      | 0   | 107,380                                 | 70,446   | 1,536,169                             |
| 105305                   | 3512036                    | Cams Lane Primary School                    | 4,563.83  | 0  | 0                                     | 0  | -2,305       | 936,953                           | 31,500                      | 0                                      | 0   | 0                                       | 0  | 968,453                               |
| 105306                   | 3512037                    | Heaton Park Primary School                  | 4,312.10  | 0  | 3,822                                 | 0  | -4,308       | 1,677,280                         | 114,230                     | 2,298                                  | 0   | 0                                       | 73,626   | 1,867,434                             |
| 105307                   | 3512038                    | Park View Primary School                    | 4,129.83  | 20,219   | 1,983                                 | 0  | -4,410       | 1,703,692                         | 104,110                     | 0                                      | 0   | 0                                       | 80,581   | 1,888,383                             |
| 105308                   | 3512039                    | Sedgley Park Community Primary School       | 4,596.01  | 0  | 27,705                                | 0  | -2,985       | 1,303,562                         | 67,940                      | 0                                      | 0   | 0                                       | 58,424   | 1,429,926                             |
| 105310                   | 3512041                    | Whitefield Community Primary School         | 5,333.20  | 0  | 0                                     | 0  | -2,018       | 867,037                           | 58,920                      | 10,566                                 | 0   | 0                                       | 26,052   | 962,575                               |
| 105311                   | 3512042                    | Holcombe Brook Primary School               | 3,999.90  | 48,627   | 0                                     | 0  | -2,830       | 1,149,106                         | 75,920                      | 16,338                                 | 0   | 0                                       | 0  | 1,241,364                             |
| 105313                   | 3512045                    | Chapelfield Primary School                  | 4,525.05  | 0  | 12,985                                | 0  | -3,245       | 1,292,660                         | 59,940                      | 0                                      | 0   | 0                                       | 60,560   | 1,413,160                             |
| 105314                   | 3512046                    | Hollins Grundy Primary School               | 4,213.03  | 0  | 0                                     | 0  | -2,225       | 899,866                           | 43,540                      | 0                                      | 0   | 0                                       | 0  | 943,406                               |
| 144572                   | 3512047                    | East Ward Community Primary School          | 4,873.99  | 0  | 0                                     | 0  | 0            | 1,954,291                         | 74,750                      | 0                                      | 0   | 0                                       | 75,384   | 2,104,425                             |
| 105316                   | 3512048                    | Springside Primary School                   | 4,315.64  | 0  | 7,341                                 | 0  | -2,510       | 1,004,656                         | 36,240                      | 0                                      | 0   | 0                                       | 59,566   | 1,100,462                             |
| 146932                   | 3512050                    | Unsworth Primary School                     | 4,260.67  | 0  | 2,117                                 | 0  | 0            | 964,296                           | 96,010                      | 0                                      | 0   | 138,790                                 | 0  | 1,199,096                             |
| 105321                   | 3513006                    | St Peter's Church of England Primary School | 4,837.15  | 0  | 0                                     | 0  | -2,425       | 1,031,883                         | 9,430                       | 0                                      | 0   | 0                                       | 84,697   | 1,126,010                             |
| 146156                   | 3513009                    | St Thomas Church of England Primary School  | 4,649.54  | 0  | 1,183                                 | 0  | 0            | 1,422,478                         | 59,650                      | 0                                      | 0   | 0                                       | 78,246   | 1,560,374                             |

| Mains                            | stream                               | Schools & Academies Table:   |                       | Basic                          | Entitlement  |   | -  | Additional Edu  | cational Needs  | -   |          | School   | Factors | Sub-Total                                |                                     |
|----------------------------------|--------------------------------------|--|-----------------------|--------------------------------|--|---|--|---|---|---|----------|----------|---------|--|-------------------------------------|
| FUND<br>Depar<br>Data (<br>Local | ING PE<br>rtment<br>Collect<br>Autho | ERIOD (2021-22)<br>for Education Section 251 Financial<br>ion<br>rity 351 Bury | Status                | Pupil<br>Numbers<br>(Oct 2020) | Age Weighted<br>Pupil Unit<br>Funding:<br>Primary £2,858<br>KS3 £3,860<br>KS4 £4,380 | Deprivation<br>based on Free<br>School Meals<br>(FSM) | Deprivation<br>based on Free<br>School Meals<br>Ever 6<br>(FSM Ever 6) | Income<br>Deprivation<br>Affecting<br>Children Index<br>(IDACI) | Low Prior<br>Attainment (Low<br>Cost High<br>Incidence SEN) | English as<br>Additional<br>Language<br>(EAL) | Mobility | Lump Sum | Rates   | Pre-Protection<br>Main School<br>Funding | Main School<br>Funding<br>Per-Pupil |
| URN                              | LA Estab                             | School / Academy Name  | Status                |                                | £  | £   | £  | £   | £   | £   | £        | £        | £       | £  | £                                   |
| 105323                           | 3513015                              | St Margaret's Church of England Primary School                                 | Maintained<br>Primary | 242                            | 755,766  | 13,800  | 17,250   | 22,610  | 72,872  | 16,075  | 0        | 117,800  | 15,578  | 1,031,751                                | 4,263.44                            |
| 105324                           | 3513016                              | Christ Church Ainsworth Church of England Primary School                       | Maintained<br>Primary | 242                            | 755,766  | 14,260  | 18,819   | 21,059  | 75,340  | 1,929   | 0        | 117,800  | 18,898  | 1,023,871                                | 4,230.87                            |
| 105325                           | 3513017                              | All Saints Church of England Primary School, Stand                             | Maintained<br>Primary | 211                            | 658,953  | 16,100  | 25,420   | 37,780  | 47,259  | 5,739   | 0        | 117,800  | 19,281  | 928,333                                  | 4,399.68                            |
| 105326                           | 3513018                              | St Andrew's Church of England Primary School, Ramsbottom                       | Maintained<br>Primary | 270                            | 843,210  | 10,580  | 13,225   | 8,115   | 45,856  | 1,796   | 0        | 117,800  | 18,168  | 1,058,751                                | 3,921.30                            |
| 105327                           | 3513019                              | Summerseat Methodist Primary School  | Academy               | 80                             | 252,963  | 1,863   | 2,973  | 3,518   | 22,773  | 0   | 182      | 117,800  | 1,108   | 403,180                                  | 4,977.54                            |
| 146996                           | 3513022                              | Wesley Methodist Primary School  | Academy               | 306                            | 955,638  | 23,920  | 33,705   | 52,359  | 127,960   | 0   | 0        | 117,800  | 1,162   | 1,312,544                                | 4,289.36                            |
| 105332                           | 3513303                              | St Paul's Church of England Primary School, Bury                               | Maintained<br>Primary | 219                            | 683,937  | 57,960  | 77,369   | 100,180   | 96,218  | 28,084  | 5,274    | 117,800  | 0       | 1,166,822                                | 5,327.96                            |
| 105334                           | 3513320                              | Guardian Angels Roman Catholic Primary School, Bury                            | Maintained<br>Primary | 214                            | 668,322  | 11,960  | 14,950   | 17,160  | 63,908  | 1,279   | 0        | 117,800  | 0       | 895,380                                  | 4,184.02                            |
| 105335                           | 3513324                              | St Marie's Roman Catholic Primary School, Bury                                 | Maintained<br>Primary | 218                            | 680,814  | 15,180  | 19,062   | 64,840  | 109,968   | 42,730  | 0        | 117,800  | 0       | 1,050,394                                | 4,818.32                            |
| 105336                           | 3513326                              | St Joseph and St Bede RC Primary School  | Maintained<br>Primary | 306                            | 955,638  | 37,720  | 60,711   | 101,110   | 106,853   | 12,897  | 0        | 117,800  | 0       | 1,392,729                                | 4,551.40                            |
| 105337                           | 3513328                              | Our Lady of Lourdes Roman Catholic Primary School, Bury                        | Maintained<br>Primary | 197                            | 618,354  | 14,332  | 18,508   | 33,419  | 49,400  | 1,296   | 0        | 117,800  | 0       | 853,109                                  | 4,308.63                            |
| 105338                           | 3513330                              | Emmanuel Holcombe Church of England Primary School                             | Maintained<br>Primary | 104                            | 324,792  | 2,300   | 3,987  | 5,185   | 21,274  | 0   | 684      | 117,800  | 0       | 476,022                                  | 4,577.13                            |
| 105340                           | 3513332                              | St Mary's Church of England Primary School, Hawkshaw                           | Maintained<br>Primary | 107                            | 334,161  | 1,840   | 4,141  | 2,367   | 19,039  | 0   | 1,422    | 117,800  | 0       | 480,771                                  | 4,493.18                            |
| 144408                           | 3513333                              | Christ Church CofE Primary School  | Academy               | 238                            | 743,274  | 8,740   | 10,925   | 3,295   | 44,304  | 1,916   | 0        | 117,800  | 173     | 930,427                                  | 3,909.36                            |
| 105342                           | 3513334                              | St Mary's Church of England Aided Primary School, Prestwich                    | Maintained<br>Primary | 207                            | 646,461  | 11,040  | 13,800   | 14,845  | 58,620  | 3,859   | 0        | 117,800  | 0       | 866,426                                  | 4,185.63                            |
| 105343                           | 3513335                              | St Joseph's Roman Catholic Primary School, Ramsbottom                          | Maintained<br>Primary | 192                            | 599,616  | 5,980   | 9,058  | 12,130  | 24,447  | 4,426   | 0        | 117,800  | 0       | 773,457                                  | 4,028.42                            |

| Mains                  | stream                     | Schools & Academies Table:                                  | Minimum Fu  | nding Level & Guara   | ntee (MFL and MFC                     | b) Protections             | Central      | Sub-Total                         |                             | High Nee                               | eds Block   | -           | E Y Block  | Total                                 |
|------------------------|----------------------------|---|---|---|---------------------------------------|----------------------------|--------------|-----------------------------------|-----------------------------|--|---|-------------|--|---------------------------------------|
| Depai<br>Data<br>Local | rtment<br>Collect<br>Autho | rity 351 Bury   | Minimum Funding<br>Level (MFL) Per-<br>Pupil<br>(Excl Premises) | Level top-up<br>Primary £4,180<br>Secondary £5,415<br>(MFL) | Minimum Funding<br>Guarantee<br>(MFG) | Formula (NFF)<br>Gains Cap | De-Delegated | Main School<br>Funding<br>2021/22 | High Needs -<br>EHCP Top Up | High Needs -<br>EHCP VOLUMES<br>Top Up | High Needs<br>Transitional<br>Minimum Funding<br>Level<br>(HNMFL) | (SEN Units) | Early Years<br>(80% Upfront)<br>Subject to in-year<br>Headcount<br>variation | Total Delegated<br>Funding<br>2021/22 |
| URN                    | LA Estab                   | School / Academy Name                                       | £   | £   | £                                     | £                          | £            | £                                 | £                           | £                                      |   | £           | £  | £                                     |
| 105323                 | 3513015                    | St Margaret's Church of England Primary School              | 4,199.06  | 0   | 0                                     | 0                          | -2,570       | 1,029,181                         | 64,450                      | 3,174                                  | 0   | 0           | 0  | 1,096,805                             |
| 105324                 | 3513016                    | Christ Church Ainsworth Church of England Primary School    | 4,152.78  | 6,586   | 0                                     | 0                          | -2,575       | 1,027,883                         | 21,870                      | 0                                      | 0   | 0           | 84,887   | 1,134,640                             |
| 105325                 | 3513017                    | All Saints Church of England Primary School, Stand          | 4,308.30  | 0   | 0                                     | 0                          | -2,285       | 926,048                           | 48,650                      | 0                                      | 0   | 0           | 85,897   | 1,060,595                             |
| 105326                 | 3513018                    | St Andrew's Church of England Primary School, Ramsbottom    | 3,854.01  | 88,018  | 0                                     | 0                          | -2,815       | 1,143,953                         | 22,690                      | 0                                      | 0   | 0           | 0  | 1,166,643                             |
| 105327                 | 3513019                    | Summerseat Methodist Primary School                         | 4,963.86  | 0   | 5,308                                 | 0                          | 0            | 408,488                           | 16,200                      | 0                                      | 0   | 0           | 0  | 424,688                               |
| 146996                 | 3513022                    | Wesley Methodist Primary School                             | 4,285.56  | 0   | 0                                     | 0                          | 0            | 1,312,544                         | 2,460                       | 0                                      | 0   | 0           | 0  | 1,315,004                             |
| 105332                 | 3513303                    | St Paul's Church of England Primary School, Bury            | 5,327.96  | 0   | 40,539                                | 0                          | -2,820       | 1,204,542                         | 114,840                     | 30,708                                 | 0   | 0           | 0  | 1,350,090                             |
| 105334                 | 3513320                    | Guardian Angels Roman Catholic Primary School, Bury         | 4,184.02  | 0   | 0                                     | 0                          | -2,270       | 893,110                           | 61,520                      | 0                                      | 0   | 0           | 79,428   | 1,034,058                             |
| 105335                 | 3513324                    | St Marie's Roman Catholic Primary School, Bury              | 4,818.32  | 0   | 3,981                                 | 0                          | -2,345       | 1,052,030                         | 17,680                      | 0                                      | 0   | 0           | 88,568   | 1,158,278                             |
| 105336                 | 3513326                    | St Joseph and St Bede RC Primary School                     | 4,551.40  | 0   | 6,057                                 | 0                          | -3,470       | 1,395,316                         | 79,740                      | 0                                      | 0   | 0           | 79,736   | 1,554,792                             |
| 105337                 | 3513328                    | Our Lady of Lourdes Roman Catholic Primary School, Bury     | 4,308.63  | 0   | 11                                    | 0                          | -2,136       | 850,984                           | 80,400                      | 11,358                                 | 0   | 0           | 0  | 942,742                               |
| 105338                 | 3513330                    | Emmanuel Holcombe Church of England Primary School          | 4,577.13  | 0   | 18,434                                | 0                          | -1,065       | 493,391                           | 25,040                      | 2,796                                  | 0   | 0           | 16,593   | 537,820                               |
| 105340                 | 3513332                    | St Mary's Church of England Primary School, Hawkshaw        | 4,493.18  | 0   | 24,395                                | 0                          | -1,090       | 504,075                           | 3,000                       | 0                                      | 0   | 0           | 0  | 507,075                               |
| 144408                 | 3513333                    | Christ Church CofE Primary School                           | 3,908.63  | 64,587  | 0                                     | 0                          | 0            | 995,013                           | 32,820                      | 0                                      | 0   | 0           | 73,626   | 1,101,459                             |
| 105342                 | 3513334                    | St Mary's Church of England Aided Primary School, Prestwich | 4,185.63  | 0   | 1,080                                 | 0                          | -2,190       | 865,315                           | 41,720                      | 0                                      | 0   | 0           | 87,304   | 994,339                               |
| 105343                 | 3513335                    | St Joseph's Roman Catholic Primary School, Ramsbottom       | 4,028.42  | 29,103  | 0                                     | 0                          | -1,985       | 800,575                           | 59,560                      | 3,126                                  | 0   | 0           | 64,485   | 927,746                               |

| Mains                            | tream                               | Schools & Academies Table:   |                         | Basic                          | Entitlement  |   |  | Additional Edu  | cational Needs  |   |          | School   | Factors | Sub-Total                                |                                     |
|----------------------------------|-------------------------------------|--|-------------------------|--------------------------------|--|---|--|---|---|---|----------|----------|---------|--|-------------------------------------|
| FUND<br>Depar<br>Data (<br>Local | ING PE<br>tment<br>Collect<br>Autho | ERIOD (2021-22)<br>for Education Section 251 Financial<br>ion<br>rity 351 Bury | Status                  | Pupil<br>Numbers<br>(Oct 2020) | Age Weighted<br>Pupil Unit<br>Funding:<br>Primary £2,858<br>KS3 £3,860<br>KS4 £4,380 | Deprivation<br>based on Free<br>School Meals<br>(FSM) | Deprivation<br>based on Free<br>School Meals<br>Ever 6<br>(FSM Ever 6) | Income<br>Deprivation<br>Affecting<br>Children Index<br>(IDACI) | Low Prior<br>Attainment (Low<br>Cost High<br>Incidence SEN) | English as<br>Additional<br>Language<br>(EAL) | Mobility | Lump Sum | Rates   | Pre-Protection<br>Main School<br>Funding | Main School<br>Funding<br>Per-Pupil |
| URN                              | LA Estab                            | School / Academy Name  | Status                  |                                | £  | £   | £  | £   | £   | £   | £        | £        | £       | £  | £                                   |
| 105344                           | 3513336                             | Holly Mount Roman Catholic Primary School, Bury                                | Maintained<br>Primary   | 302                            | 946,269  | 5,538   | 8,485  | 11,032  | 50,196  | 617   | 0        | 117,800  | 0       | 1,139,938                                | 3,762.17                            |
| 105345                           | 3513337                             | Our Lady of Grace RC Primary School  | Maintained<br>Primary   | 361                            | 1,127,403  | 10,120  | 17,619   | 46,925  | 92,647  | 14,451  | 0        | 117,800  | 0       | 1,426,966                                | 3,952.81                            |
| 105347                           | 3513341                             | St Bernadette's Roman Catholic Primary School, Whitefield                      | Maintained<br>Primary   | 313                            | 980,622  | 5,999   | 9,319  | 30,372  | 74,236  | 5,155   | 0        | 117,800  | 0       | 1,223,503                                | 3,896.51                            |
| 105348                           | 3513343                             | St Michael's Roman Catholic Primary School, Whitefield                         | Maintained<br>Primary   | 197                            | 615,231  | 17,020  | 23,994   | 52,841  | 66,478  | 5,839   | 0        | 117,800  | 0       | 899,204                                  | 4,564.49                            |
| 105350                           | 3513346                             | St Andrew's Church of England Primary School, Radcliffe                        | Maintained<br>Primary   | 207                            | 646,461  | 15,640  | 20,321   | 27,905  | 70,751  | 1,930   | 0        | 117,800  | 0       | 900,808                                  | 4,351.73                            |
| 105351                           | 3513348                             | St Hilda's Church of England Primary School                                    | Maintained<br>Primary   | 176                            | 549,648  | 17,020  | 22,852   | 31,910  | 61,843  | 7,849   | 3,096    | 117,800  | 0       | 812,017                                  | 4,613.73                            |
| 105352                           | 3513349                             | Bury and Whitefield Jewish Primary School                                      | Maintained<br>Primary   | 106                            | 331,038  | 3,680   | 6,251  | 8,200   | 27,165  | 1,202   | 0        | 117,800  | 0       | 495,337                                  | 4,672.99                            |
| 105353                           | 3513350                             | St Mary's Roman Catholic Primary School, Radcliffe                             | Maintained<br>Primary   | 399                            | 1,246,077  | 34,500  | 46,902   | 93,685  | 80,619  | 10,973  | 0        | 117,800  | 0       | 1,630,556                                | 4,086.61                            |
| 130327                           | 3513351                             | St Stephen's Church of England Primary School                                  | Maintained<br>Primary   | 243                            | 758,889  | 28,060  | 41,319   | 47,675  | 112,726   | 20,610  | 2,178    | 117,800  | 0       | 1,129,257                                | 4,647.15                            |
| 133929                           | 3513352                             | St John with St Mark CofE Primary School                                       | Maintained<br>Primary   | 303                            | 949,392  | 47,998  | 59,997   | 109,274   | 158,843   | 40,180  | 0        | 117,800  | 30,131  | 1,513,616                                | 4,979.00                            |
| 133944                           | 3513353                             | St Luke's CofE Primary School  | Maintained<br>Primary   | 432                            | 1,352,259  | 46,106  | 57,633   | 74,287  | 167,682   | 92,331  | 0        | 117,800  | 13,315  | 1,921,413                                | 4,437.44                            |
| 143848                           | 3514000                             | Unsworth Academy   | Academy                 | 863                            | 3,972,824  | 91,080  | 232,256  | 254,445   | 355,642   | 54,023  | 0        | 117,800  | 39,652  | 5,117,722                                | 5,930.15                            |
| 146970                           | 3514001                             | Hazel Wood High School   | Academy                 | 655                            | 3,012,072  | 119,140   | 261,037  | 341,685   | 369,985   | 90,585  | 0        | 117,800  | 18,741  | 4,331,045                                | 6,612.28                            |
| 147883                           | 3514002                             | The Heys School  | Academy                 | 675                            | 3,147,108  | 86,020  | 217,788  | 232,780   | 279,532   | 61,157  | 0        | 117,800  | 12,925  | 4,155,110                                | 6,155.72                            |
| 105354                           | 3514004                             | The Elton High School  | Maintained<br>Secondary | 1,036                          | 4,793,411  | 84,640  | 185,584  | 154,755   | 328,657   | 5,940   | 0        | 117,800  | 158,552 | 5,829,340                                | 5,626.78                            |
| 134195                           | 3514005                             | Manchester Mesivta School  | Maintained<br>Secondary | 188                            | 866,523  | 1,380   | 3,738  | 4,564   | 52,517  | 1,485   | 0        | 117,800  | 18,764  | 1,066,771                                | 5,674.31                            |

| Mains                            | stream                                | Schools & Academies Table:   |   | nding Level & Guara   | ntee (MFL and MFC                     | G) Protections             | Central      | Sub-Total                         |                             | High Nee | eds Block   | •           | E Y Block  | Total                                 |
|----------------------------------|---------------------------------------|--|---|---|---------------------------------------|----------------------------|--------------|-----------------------------------|-----------------------------|----------|---|-------------|--|---------------------------------------|
| FUND<br>Depar<br>Data (<br>Local | DING PI<br>rtment<br>Collect<br>Autho | ERIOD (2021-22)<br>for Education Section 251 Financial<br>tion<br>prity 351 Bury | Minimum Funding<br>Level (MFL) Per-<br>Pupil<br>(Excl Premises) | Level top-up<br>Primary £4,180<br>Secondary £5,415<br>(MFL) | Minimum Funding<br>Guarantee<br>(MFG) | Formula (NFF)<br>Gains Cap | De-Delegated | Main School<br>Funding<br>2021/22 | High Needs -<br>EHCP Top Up | Top Up   | High Needs<br>Transitional<br>Minimum Funding<br>Level<br>(HNMFL) | (SEN Units) | Early Years<br>(80% Upfront)<br>Subject to in-year<br>Headcount<br>variation | Total Delegated<br>Funding<br>2021/22 |
| URN                              | LA Estab                              | School / Academy Name  | £   | £   | £                                     | £                          | £            | £                                 | £                           | £        |   | £           | £  | £                                     |
| 105344                           | 3513336                               | 6 Holly Mount Roman Catholic Primary School, Bury                                | 3,762.17  | 126,602   | 0                                     | 0                          | -3,090       | 1,263,450                         | 41,310                      | 0        | 0   | 0           | 0  | 1,304,760                             |
| 105345                           | 3513337                               | 7 Our Lady of Grace RC Primary School  | 3,952.81  | 82,014  | 0                                     | 0                          | -3,720       | 1,505,260                         | 60,280                      | 0        | 0   | 0           | 34,150   | 1,599,690                             |
| 105347                           | 3513341                               | St Bernadette's Roman Catholic Primary School, Whitefield                        | 3,896.51  | 89,017  | 0                                     | 0                          | -3,205       | 1,309,315                         | 61,400                      | 0        | 0   | 0           | 81,177   | 1,451,892                             |
| 105348                           | 3513343                               | 3 St Michael's Roman Catholic Primary School, Whitefield                         | 4,564.49  | 0   | 0                                     | 0                          | -2,155       | 897,049                           | 56,720                      | 0        | 0   | 0           | 83,105   | 1,036,874                             |
| 105350                           | 3513346                               | 6 St Andrew's Church of England Primary School, Radcliffe                        | 4,351.73  | 0   | 0                                     | 0                          | -2,240       | 898,568                           | 60,190                      | 16,104   | 0   | 0           | 69,999   | 1,044,861                             |
| 105351                           | 3513348                               | 3 St Hilda's Church of England Primary School                                    | 4,613.73  | 0   | 2,966                                 | 0                          | -1,945       | 813,038                           | 27,550                      | 0        | 0   | 0           | 0  | 840,588                               |
| 105352                           | 3513349                               | Bury and Whitefield Jewish Primary School  | 4,672.99  | 0   | 13,650                                | 0                          | -1,100       | 507,887                           | 33,370                      | 936      | 0   | 0           | 44,016   | 586,209                               |
| 105353                           | 3513350                               | ) St Mary's Roman Catholic Primary School, Radcliffe                             | 4,086.61  | 37,264  | 0                                     | 0                          | -4,365       | 1,663,455                         | 75,350                      | 0        | 0   | 0           | 82,171   | 1,820,976                             |
| 130327                           | 3513351                               | St Stephen's Church of England Primary School                                    | 4,647.15  | 0   | 5,018                                 | 0                          | -2,735       | 1,131,540                         | 56,660                      | 0        | 0   | 0           | 51,926   | 1,240,126                             |
| 133929                           | 3513352                               | 2 St John with St Mark CofE Primary School                                       | 4,879.88  | 0   | 0                                     | 0                          | -3,562       | 1,510,054                         | 78,960                      | 0        | 0   | 0           | 53,307   | 1,642,321                             |
| 133944                           | 3513353                               | 3 St Luke's CofE Primary School  | 4,406.69  | 0   | 4,721                                 | 0                          | -4,831       | 1,921,303                         | 32,400                      | 0        | 0   | 0           | 81,028   | 2,034,731                             |
| 143848                           | 3514000                               | D Unsworth Academy   | 5,884.21  | 0   | 0                                     | 0                          | 0            | 5,117,722                         | 116,320                     | 0        | 0   | 0           | 0  | 5,234,042                             |
| 146970                           | 3514001                               | I Hazel Wood High School   | 6,583.67  | 0   | 17,880                                | 0                          | 0            | 4,348,925                         | 110,700                     | 0        | 0   | 0           | 0  | 4,459,625                             |
| 147883                           | 3514002                               | 2 The Heys School  | 6,136.57  | 0   | 0                                     | 0                          | 0            | 4,155,110                         | 96,800                      | 0        | 0   | 0           | 0  | 4,251,910                             |
| 105354                           | 3514004                               | 1 The Elton High School  | 5,473.73  | 0   | 0                                     | 0                          | -11,280      | 5,818,060                         | 183,480                     | 18,048   | 0   | 0           | 0  | 6,019,588                             |
| 134195                           | 3514005                               | 5 Manchester Mesivta School  | 5,574.51  | 0   | 60,905                                | 0                          | -1,895       | 1,125,781                         | 81,770                      | 34,056   | 0   | 0           | 0  | 1,241,607                             |

| Mains                   | stream                         | Schools & Academies Table:                             |                            | Basic                          | Entitlement  |   |  | Additional Edu  | cational Needs  |   |          | School    | Factors   | Sub-Total                                |                                     |
|-------------------------|--------------------------------|--|----------------------------|--------------------------------|--|---|--|---|---|---|----------|-----------|-----------|--|-------------------------------------|
| FUND<br>Depar<br>Data ( | ING PE<br>rtment f<br>Collecti | ERIOD (2021-22)<br>for Education Section 251 Financial | Status                     | Pupil<br>Numbers<br>(Oct 2020) | Age Weighted<br>Pupil Unit<br>Funding:<br>Primary £2,858<br>KS3 £3,860<br>KS4 £4,380 | Deprivation<br>based on Free<br>School Meals<br>(FSM) | Deprivation<br>based on Free<br>School Meals<br>Ever 6<br>(FSM Ever 6) | Income<br>Deprivation<br>Affecting<br>Children Index<br>(IDACI) | Low Prior<br>Attainment (Low<br>Cost High<br>Incidence SEN) | English as<br>Additional<br>Language<br>(EAL) | Mobility | Lump Sum  | Rates     | Pre-Protection<br>Main School<br>Funding | Main School<br>Funding<br>Per-Pupil |
| URN                     | LA Estab                       | School / Academy Name                                  | Status                     |                                | £  | £   | £  | £   | £   | £   | £        | £         | £         | £  | £                                   |
| 148050                  | 3514006                        | St Monica's RC High School, a Voluntary Academy        | Academy                    | 1,125                          | 5,203,814  | 65,780  | 157,500  | 298,065   | 331,887   | 22,335  | 0        | 117,800   | 30,000    | 6,227,181                                | 5,535.27                            |
| 105355                  | 3514007                        | The Derby High School                                  | Maintained<br>Secondary    | 923                            | 4,269,486  | 111,320   | 268,800  | 349,474   | 483,996   | 28,215  | 0        | 117,800   | 83,863    | 5,712,954                                | 6,189.55                            |
| 146529                  | 3514020                        | Tottington High School                                 | Academy                    | 934                            | 4,310,663  | 80,040  | 202,657  | 218,050   | 326,961   | 22,275  | 0        | 117,800   | 16,004    | 5,294,450                                | 5,668.58                            |
| 105358                  | 3514022                        | Parrenthorn High School                                | Maintained<br>Secondary    | 986                            | 4,544,143  | 101,522   | 242,390  | 239,621   | 345,670   | 16,690  | 0        | 117,800   | 95,917    | 5,703,753                                | 5,784.74                            |
| 105360                  | 3514025                        | Philips High School                                    | Maintained<br>Secondary    | 882                            | 4,079,419  | 105,800   | 260,933  | 270,664   | 321,337   | 17,840  | 0        | 117,800   | 96,966    | 5,270,759                                | 5,975.92                            |
| 148097                  | 3514026                        | Woodhey High School                                    | Academy                    | 1,126                          | 5,207,659  | 52,440  | 144,668  | 87,940  | 342,825   | 7,445   | 0        | 117,800   | 30,087    | 5,990,864                                | 5,320.48                            |
| 105365                  | 3514603                        | Bury Church of England High School                     | Maintained<br>Secondary    | 831                            | 3,844,194  | 45,540  | 101,745  | 162,955   | 214,208   | 20,865  | 0        | 117,800   | 0         | 4,507,308                                | 5,423.96                            |
| 105367                  | 3514607                        | St Gabriel's RC High School                            | Academy                    | 1,070                          | 4,956,004  | 59,340  | 154,533  | 264,730   | 354,992   | 11,958  | 0        | 117,800   | 30,000    | 5,949,357                                | 5,560.15                            |
| 105368                  | 3515200                        | Peel Brow School                                       | Maintained<br>Primary      | 145                            | 452,835  | 26,220  | 32,962   | 40,006  | 49,526  | 4,431   | 2,970    | 117,800   | 4,088     | 730,838                                  | 5,040.26                            |
| 136661                  | 3515201                        | Yesoiday Hatorah Boys Academy                          | Academy                    | 353                            | 1,102,419  | 920   | 2,237  | 6,160   | 190,741   | 4,441   | 0        | 117,800   | 13,535    | 1,438,254                                | 4,074.37                            |
| T1                      |                                | Total Delegated Funding - Primary                      | Maintained<br>Primary      | 11,522                         | 36,023,805   | 1,025,272   | 1,391,497  | 2,013,933   | 3,530,519   | 605,311                                       | 16,276   | 5,536,600 | 543,196   | 50,686,409                               | 4,399.10                            |
| T2                      |                                | Total Delegated Funding - Secondary                    | Maintained<br>Secondary    | 4,846                          | 22,397,176   | 450,202   | 1,063,191  | 1,182,033   | 1,746,385   | 91,036  | 0        | 706,800   | 454,062   | 28,090,885                               | 5,796.72                            |
| тз                      |                                | Total Delegated Funding - Maintained                   | Total<br>Maintained        | 16,368                         | 58,420,981   | 1,475,474   | 2,454,688  | 3,195,966   | 5,276,905   | 696,347                                       | 16,276   | 6,243,400 | 997,258   | 78,777,294                               | 4,812.88                            |
| T4                      |                                | Total Delegated Funding - Academies                    | Academy                    | 11,303                         | 45,003,539   | 1,097,562   | 2,084,728  | 2,550,509   | 4,221,916   | 578,309                                       | 25,634   | 2,827,200 | 251,616   | 58,641,013                               | 5,188.09                            |
| Т5                      |                                | Total Delegated Funding - ALL Schools                  | ALL Schools &<br>Academies | 27,671                         | 103,424,520  | 2,573,036   | 4,539,416  | 5,746,475   | 9,498,821   | 1,274,655                                     | 41,910   | 9,070,600 | 1,248,873 | 137,418,307                              | 4,966.15                            |

| Mains                | stream                       | Schools & Academies Table:                             | Minimum Fu  | nding Level & Guara  | ntee (MFL and MFC                     | 6) Protections                                 | Central      | Sub-Total                         |                             | High Nee                               | eds Block   |   | E Y Block  | Total                                 |
|----------------------|------------------------------|--|---|--|---------------------------------------|--|--------------|-----------------------------------|-----------------------------|--|---|---|--|---------------------------------------|
| FUND<br>Depa<br>Data | DING PE<br>rtment<br>Collect | ERIOD (2021-22)<br>for Education Section 251 Financial | Minimum Funding<br>Level (MFL) Per-<br>Pupil<br>(Excl Premises) | Minimum Funding<br>Level top-up<br>Primary £4,180<br>Secondary £5,415<br>(MFL) | Minimum Funding<br>Guarantee<br>(MFG) | National Funding<br>Formula (NFF)<br>Gains Cap | De-Delegated | Main School<br>Funding<br>2021/22 | High Needs -<br>EHCP Top Up | High Needs -<br>EHCP VOLUMES<br>Top Up | High Needs<br>Transitional<br>Minimum Funding<br>Level<br>(HNMFL) | High Needs Place<br>Plus<br>(SEN Units) | Early Years<br>(80% Upfront)<br>Subject to in-year<br>Headcount<br>variation | Total Delegated<br>Funding<br>2021/22 |
| URN                  | LA Estab                     | School / Academy Name                                  | £   | £  | £                                     | £  | £            | £                                 | £                           | £                                      |   | £                                       | £  | £                                     |
| 148050               | 3514006                      | St Monica's RC High School, a Voluntary Academy        | 5,508.61  | 0  | 0                                     | 0  | 0            | 6,227,181                         | 93,390                      | 0                                      | 0   | 0                                       | 0  | 6,320,571                             |
| 105355               | 3514007                      | The Derby High School                                  | 6,098.69  | 0  | 0                                     | 0  | -10,440      | 5,702,514                         | 106,500                     | 0                                      | 0   | 0                                       | 0  | 5,809,014                             |
| 146529               | 3514020                      | Tottington High School                                 | 5,651.44  | 0  | 0                                     | 0  | 0            | 5,294,450                         | 122,330                     | 0                                      | 0   | 0                                       | 0  | 5,416,780                             |
| 105358               | 3514022                      | Parrenthorn High School                                | 5,687.46  | 0  | 0                                     | 0  | -10,964      | 5,692,789                         | 236,540                     | 13,440                                 | 0   | 0                                       | 0  | 5,942,769                             |
| 105360               | 3514025                      | Philips High School                                    | 5,865.98  | 0  | 0                                     | 0  | -9,970       | 5,260,789                         | 145,520                     | 0                                      | 0   | 0                                       | 0  | 5,406,309                             |
| 148097               | 3514026                      | Woodhey High School                                    | 5,293.76  | 136,513  | 0                                     | 0  | 0            | 6,127,377                         | 186,090                     | 0                                      | 0   | 323,400                                 | 0  | 6,636,867                             |
| 105365               | 3514603                      | Bury Church of England High School                     | 5,423.96  | 0  | 0                                     | 0  | -8,805       | 4,498,503                         | 106,470                     | 0                                      | 0   | 0                                       | 0  | 4,604,973                             |
| 105367               | 3514607                      | St Gabriel's RC High School                            | 5,532.11  | 0  | 0                                     | 0  | 0            | 5,949,357                         | 235,530                     | 0                                      | 0   | 0                                       | 0  | 6,184,887                             |
| 105368               | 3515200                      | Peel Brow School                                       | 5,012.07  | 0  | 0                                     | 0  | -1,735       | 729,103                           | 20,450                      | 0                                      | 0   | 0                                       | 26,887   | 776,440                               |
| 136661               | 3515201                      | Yesoiday Hatorah Boys Academy                          | 4,036.03  | 50,822   | 0                                     | 0  | 0            | 1,489,075                         | 46,910                      | 0                                      | 0   | 0                                       | 159,920  | 1,695,905                             |
| T1                   |                              | Total Delegated Funding - Primary                      | 4,087.37  | 783,144  | 183,924                               | 0  | -126,494     | 51,526,982                        | 2,642,600                   | 185,004                                | 0   | 240,920                                 | 1,949,961  | 56,545,467                            |
| T2                   |                              | Total Delegated Funding - Secondary                    | 5,213.74  | 0  | 60,905                                | 0  | -53,354      | 28,098,436                        | 860,280                     | 65,544                                 | 0   | 0                                       | 0  | 29,024,260                            |
| тз                   |                              | Total Delegated Funding - Maintained                   | 4,570.17  | 783,144  | 244,829                               | 0  | -179,848     | 79,625,419                        | 3,502,880                   | 250,548                                | 0   | 240,920                                 | 1,949,961  | 85,569,728                            |
| Т4                   |                              | Total Delegated Funding - Academies                    | 4,622.46  | 503,462  | 76,076                                | 0  | 0            | 59,220,551                        | 1,831,450                   | 22,308                                 | 0   | 836,570                                 | 795,357  | 62,706,236                            |
| т5                   |                              | Total Delegated Funding - ALL Schools                  | 4,583.67  | 1,286,606  | 320,905                               | 0  | -179,848     | 138,845,970                       | 5,334,330                   | 272,856                                | 0   | 1,077,490                               | 2,745,318  | 148,275,964                           |

#### Bandings Α В С D D + Statutory Place Funding £ 10.660 10.660 10.660 10.660 10.660 Weighting 1 1.25 1.5 2 4 Top Up Value £ 10.000 12.500 15.000 20.000 40.000 Total Funding: Place + Top Up £ 20,000 22,500 25.000 50.000 30,000 55 75 25 April to Aug 0 0 155 April to Aug 0 0 244.292 333.125 111.042 688.458 Place £ (5/12ths) Top-Up £ 0 0 343.750 625.000 416.667 Millwood 1.385.417 (2021 / 2022)Sept to March 0 0 38 92 26 156 Sept to March 0 0 236,297 572,087 161,677 970,060 Place £ (7/12ths) 0 Top-Up £ 0 332,500 1,073,333 606,667 2,012,500 Total 2021/22 5,056,435 0 0 1,156,838 2,603,545 1,296,052 67 63 66 62 21 April to Aug 279 April to Aug 279,825 293,150 297,592 275,383 93,275 1,239,225 Place £ (5/12ths) Top-Up £ 343,750 387,500 558,333 350,000 262,500 1,902,083 **Split Site** 30 22 10 16 3 81 Places 27,500 3,750 HUB @ £3,000 per place 37,500 12,500 20,000 101,250 Elms Bank Sept to March 55 81 64 82 24 306 (2021 / 2022)Sept to March Place £ 342,008 503,685 397,973 509,903 149,240 1,902,810 (7/12ths) 956.667 Top-Up £ 320,833 590,625 560,000 560,000 2,988,125 22 10 16 3 Split Site 30 81 Places @ £1,800 per place HUB 31,500 23,100 10,500 16,800 3,150 85,050 **HUB Annual Commercial Rent** 238.500 Total 2021/22 1,205,167 1,731,210 1,620,857 2,322,495 1,152,515 8,457,043 Weighting (Forensic Unit) 1.12 2.55 14 48 April to Aug 34 April to Aug 151,017 62,183 213,200 Place £ Cloughside (5/12ths) Top-Up £ 148.750 307.417 (2021 / 2022)158.667 Sept to March 34 14 48 Sept to March 211,423 87,057 298,480 Place £ (7/12ths) Top-Up £ 222,133 208,250 430,383 Total 2021/22

## Local Authority Funding Proforma: Special Schools: PLACE / PLUS Banded Funding Model 2021/22

Section 251 Budget Tables 2021-2022

743,240

506,240

1,249,480

| 2021/22<br>2021 / 2022 | Secondary Pupil Referral Unit Funding Model<br>2021 / 2022 | 2021/22 |
|------------------------|--|---------|
|------------------------|--|---------|

| Secondary Pupil Referral Unit - Radcliffe (Spring Lane) | Places | Per Place | Allocation |
|---|--------|-----------|------------|
| PLACES  |        | £         | £          |
|   | 32     | £20,660   | £661,120   |
|   | 32     |           |            |

| Secondary Pupil Referral Unit - Milltown House | Places | Per Place | Allocation |
|--|--------|-----------|------------|
| PLACES   |        | £         | £          |
| Year 10 Nurture Group                          | 20     | £20,660   | £413,200   |
|  | 50     | £20,660   | £1,033,000 |
|  | 70     |           |            |

| Secondary Pupil Referral Unit - Park House | Places | Per Place | Allocation |
|--|--------|-----------|------------|
| PLACES                                     |        | £         | £          |
|  | 16     | £20,660   | £330,560   |
|  | 16     |           |            |

| Secondary Pupil Referral Unit - Outreach | Places | £        | Allocation |
|--|--------|----------|------------|
| Inclusion Support Team - Revised         | 18     | £250,000 | £250,000   |
| Total Outreach Provision Funding         | 18     |          |            |

| Secondary Pupil Referral Unit - EHCP Additional Support | £        | Allocation |
|---|----------|------------|
| Additional SEND Support - High Needs Block              | £100,000 | £100,000   |
| Total Additional SEND Funding                           |          |            |

| Secondary Pupil Referral Unit - Total   | 136 | Total   | £2,787,880               |
|---|-----|---------|--------------------------|
| PLACE Funding - High Needs Block<br>Local Authority Top-Up Funding - High Needs Block | 136 | £10,660 | £1,449,760<br>£1,338,120 |

S251 Budget 2021-22 Table 2: School table High Needs Places

Local Authority 351 Bury

| Special Schools and Pupil Referral Units (PRU) | LA ESTAB | Type of<br>Establishment | April Places | September<br>Places | April £ per<br>Place | September £<br>per Place | Total Place<br>Funding | Place PLUS<br>Top-Up<br>Funding | 1-2-1<br>Additional<br>Support                                | Outreach | Total Funding<br>2021/22 |
|--|----------|--------------------------|--------------|---------------------|----------------------|--------------------------|------------------------|---------------------------------|---|----------|--------------------------|
| Secondary Pupil Referal Unit                   | 3511100  | Secondary PRU            | 136          | 136                 | 10,660               | 10,660                   | 1,449,760              | 1,238,120                       | 100,000   | 0        | 2,787,880                |
| Cloughside College                             | 3517009  | SPECIAL                  | 48           | 48                  | 10,660               | 10,660                   | 511,680                | 737,800                         | 0   | 0        | 1,249,480                |
| Millwood Primary Special School                | 3517010  | SPECIAL                  | 155          | 156                 | 10,660               | 10,660                   | 1,658,518              | 3,397,917                       | Included within Banded Funding<br>Model and per-place funding |          | 5,056,435                |
| Elms Bank Specialist Arts College              | 3517011  | SPECIAL ACADEMY          | 279          | 306                 | 10,660               | 10,660                   | 3,142,035              | 5,315,008                       |   |          | 8,457,043                |
|  |          | Total Pru & Special      | 618          | 646                 |                      |                          | 6,761,993              | 10,688,845                      |   |          | 17,550,838               |

|   |                                  |                  | Approved Coot              |                    | ducational Nee               | ds (SEN) Occupie                   | ed Places                   | L        | ıg        | Total Place<br>funding |                             |
|---|----------------------------------|------------------|----------------------------|--------------------|------------------------------|------------------------------------|-----------------------------|----------|-----------|------------------------|-----------------------------|
| Special units and resourced provision in Mainstream Schools & Academies |                                  |                  | Approved Cost<br>Per Place | Approved<br>Places | April 2021 to<br>August 2021 | September<br>2021 to March<br>2022 | April 2021 to<br>March 2022 | Unoccupi | ed Places | Top Up<br>Funding      | April 2021 to<br>March 2022 |
| School Name   | DfE<br>Number                    | School Type      | £                          | Places             | Places                       | Places                             | £6,000                      | Places   | £10,000   | £                      | £                           |
| Hoyle Nursery School  | 1003                             | Mainstream       | 21,560                     | 12                 | 12                           | 12                                 | 72,000                      | 0        | 0         | 186,720                | 258,720                     |
| Mersey Drive Community Primary School                                   | 2029                             | Mainstream       | 21,560                     | 16                 | 7                            | 7                                  | 42,000                      | 9        | 90,000    | 108,920                | 240,920                     |
| Higher Lane Primary School  | 2033                             | Academy          | 22,250                     | 12                 | 12                           | 12                                 | 72,000                      | 0        | 0         | 195,000                | 267,000                     |
| Tottington Primary  | 2035                             | Academy          | 13,690                     | 10                 | 2                            | 2                                  | 12,000                      | 8        | 80,000    | 15,380                 | 107,380                     |
| Unsworth Primary  | 2050                             | Academy          | 9,890                      | 14                 | 11                           | 11                                 | 66,000                      | 3        | 30,000    | 42,790                 | 138,790                     |
| Woodhey High School   | Voodhey High School 4026 Academy |                  | 21,560                     | 15                 | 15                           | 15                                 | 90,000                      | 0        | 0         | 233,400                | 323,400                     |
|   | -                                | Total SEND Units |                            | 79                 | 59                           | 59                                 | 354,000                     | 20       | 200,000   | 782,210                | 1,336,210                   |

#### **Department for Education Section 251 Financial Data Collection** Early Years Block - Pass-Through Rate 98.7% Number of Units Unit Value (£) Unit Anticipated Budget (£) Primary Primary Primary LEA 351 Bury Description Nursery Nurserv Nursery % of PVI Unit Type Ρ٧Ι Ρ٧Ι TOTAL Nursery Nursery Nursery funding School School School Class Class Class Bury EYSFF Base Rate 4.14 PerHour 937.248 3.880.205 131.714 2,549,888 6,561,807 4.14 4.14 31,815 615,915 46.7% 1. EYSFF (3 & 4 year olds) Base Rate(s) per hour, per provider type 4.14 4.14 4.14 Per Hour 525,946 2,940 2,177,415 12,172 1,019,011 3,208,598 22.8% Increase to 30 Hours (Estimate) 246,138 Deprivation Supplement - determined for every individual setting according to the Income Deprivation Affecting Children Index 34,755 137,928 2.7% 2a. Supplements: Deprivation 0.16 0.16 0.16 Per Hour 1,463,193 862,053 234,111 5,561 377,600 (IDACI) per child's postcode and mapped onto the recognised 6 allowable banded levels and amounts applicable to Mainstream 2b. Supplements: Quality Not Applicable to Bury EYSFF 0.0% 2c. Supplements: Flexibility 0.0% Not Applicable to Bury EYSFF 0.0% 2d. Supplements: Sustainability Not Applicable to Bury EYSFF 171,223 Maintained nursery School (MNS) Protection 171,223 Per Place 171,223 1.2% 3. Other formula SEN Autistic Spectrum Disorder Unit 21,560 Per Place 12 258,720 258.720 1.8% 0.0% 4. Additional funded free hours Designated Full time places for SEN PerHour 0 0 C 0 0 TOTAL FUNDING FOR EARLY YEARS SINGLE FUNDING 6.291.731 579.390 3.706.828 10.577.948 75.2% FORMULA (3s AND 4s) 21,788 5. 2 year old Base Rate(s) per hour, per provider type 5.36 5.36 PerHour 19,373 4,065 103,839 2 Year Old Base Rate 5.36 317,106 1,699,688 1,825,316 13.0% 6a. Two year old supplements Quality Not Applicable to Bury EYSFF 0 0.0% 6b. Other supplements Not Applicable to Bury EYSFF 0 0.0% TOTAL FUNDING FOR EARLY YEARS SINGLE FUNDING 1,699,688 103,839 21,788 1,825,316 13.0% FORMULA FOR 2 YEAR OLDs SEN Inclusion Fund for 3 & 4 Year old pupils eligible for additional 2,200 125,300 337,500 2.4% 210,000 Support in agreement to Bury's Early Years SEN Panel 7. SEN Inclusion Fund SEN Inclusion Fund for 2 year old pupils eligible for additional 112,500 0 0 112,500 0.8% Support in agreement to Bury's Early Years SEN Panel Contingency retained for in-year variations to funded places - 3 & 4 250,000 1.8% year olds 8. Early years contingency funding Contingency retained for in-year variations to funded places - 2 2.8% 400.000 vear olds Contribution to central overheads associated to the operation of 284,315 2.0% Bury's EYSFF (3&4yr olds) 9. Early years centrally retained spending Contribution to central overheads associated to the operation of 87,785 0.6% Bury's EYSFF (2yr olds) TOTAL FUNDING FOR CENTRAL EXPENDITURE 10.5% 1,472,100 0.8% 10. Early Years Pupil Premium Grant EYPPG for eligible 3 & 4 Year Olds 116,330 SEN Inlcusion Fund for pupils eligible for Disability Living 11. Disability Access Fund 72.570 0.5% Allowance (DLA) Total Funding for Early Years Block 7,991,419 683,229 3,728,616 14,064,264 100.0% (2, 3, 4 year olds plus Centrally Retained & Early Years Pupil Premium Grant)

# EY Pro Forma Table: FUNDING PERIOD (2021-22)

| Local Authority  | School Funding Pr  | oforma 2           | 020/21             | A                                | CTUAL                                    |                     |                              |  |
|--|--|--------------------|--------------------|----------------------------------|--|---------------------|------------------------------|--|
| LA Name  | Bury   |                    |                    |                                  |  |                     |                              |  |
|  | TOTAL PRIMARY  | SECTOR             |                    |                                  | LA Identifier                            | Prin                | nary                         |  |
| L  |  |                    |                    |                                  | URN                                      | 3510                | )001                         |  |
| Pupil Led Factors  |  |                    |                    |                                  |  |                     |                              |  |
|  | Factor   | Amount (£          | ) per pupil        | Pupil Units                      | Sub Total (£)                            | Total (£)           | Proportion of<br>funding(%)  |  |
| Age Weighted Pupil Unit<br>(AWPU)  | Reception Uplift   | Ye                 | 25                 | Number of Pupils                 |  |                     |                              |  |
|  | Primary  |                    | 3,123.00           |                                  | 51,217,200                               | 51,217,200          | 69.29%                       |  |
|  | Key Stage 3  |                    | 4,404.00           |                                  | 0  | 51,217,200          | 0.00%                        |  |
|  | Key Stage 4<br>Primary FSM   | 460.00             | 4,963.00<br>0.00   |                                  | 0  |                     | 0.00%                        |  |
|  | Secondary FSM  | 0.00               |                    | 3410.86                          | 1,568,994                                |                     |                              |  |
|  | Primary FSM Ever 6   | 575.00             |                    | 3662.24                          | 2,105,785                                |                     |                              |  |
|  | Secondary FSM Ever 6<br>(G) IDACI Score 0.00 - 0.20  | 0.00               |                    | 8231.40                          | 0  |                     |                              |  |
| Deprivation  | (F) IDACI Score 0.20 - 0.25  | 215.00             |                    |                                  | 302,769                                  | 6,541,527           | 8.71%                        |  |
|  | (E) IDACI Score 0.25 - 0.30  | 260.00             | 415.00             | 2777.87                          | 722,246                                  |                     |                              |  |
|  | (D) IDACI Score 0.30 - 0.40  | 410.00             |                    |                                  | 434,695                                  |                     |                              |  |
|  | (C) IDACI Score 0.40 - 0.50  | 445.00             |                    |                                  | 804,527                                  |                     |                              |  |
|  | (B) IDACI Score 0.50 - 0.60<br>(A) IDACI Score 0.60 - 1  | 475.00<br>620.00   |                    | 609.54<br>504.81                 | 289,532<br>312,980                       |                     |                              |  |
| Looked After Children  | Not Applicable   | 0.00               |                    | <u>.</u>                         | 0  | C                   | 0.00%                        |  |
| (LAC)  | Low Attainment Primary <73   | 1,095.00           |                    |                                  |  |                     |                              |  |
| Low Prior Attainment (LPA)<br>Low Cost, High Incidence   | Secondary pupils not achieving   |                    |                    | 4922.93                          |  | 5,390,611           | 8.41%                        |  |
| (LCHI) SEND  | (KS2 level 4 English OR Maths)   | 0.00               | 1,660.00           |                                  |  |                     |                              |  |
|  | EAL 3 Years Primary  | 550.00             |                    | 1661.53                          |  | 913,842             | 1.36%                        |  |
|  | EAL 3 Years Secondary  | 0.00               | 1,485.00           |                                  |  |                     |                              |  |
|  | Primary pupils starting school outside of normal entry   | 900.00             | 0.00               | 46.57                            |  | 41,910              | 0.14%                        |  |
|  | Secondary pupils starting<br>school outside of normal entry  | 0.00               | 1,290.00           |                                  |  |                     |                              |  |
| Other Factors  |  |                    |                    |                                  | I. I |                     |                              |  |
| Factor   |  | Desci              | ription            |                                  | Fixed Sum per<br>School (£)              | Total (£)           | Proportion of<br>funding (%) |  |
| Lump Sum   | Primary:   | 64                 |                    | Secondary: 13                    | 117,800                                  | 7,539,200           | 11.15%                       |  |
|  | Not Applicable to Bury   |                    |                    |                                  |  | 0                   | 0.00%                        |  |
|  | Not Applicable to Bury<br>Not Applicable to Bury   |                    |                    |                                  |  |                     | 0.00%                        |  |
| Rates  | Estimated based on rateable val  | ue increase appl   | icable             |                                  |  | 617,403             |                              |  |
|  | Not Applicable to Bury   |                    |                    |                                  |  | C                   | 0.00%                        |  |
|  | Not Applicable to Bury   |                    |                    |                                  |  | C                   | 0.00%                        |  |
|  | can only be used with prior agree  |                    |                    |                                  |  |                     | Proportion of                |  |
|  |  |                    | Details of Calcul  | ation                            |  | Total (£)           | funding (%)                  |  |
| n/a  | n/a  | n/a                | n/a                |                                  |  | 0                   | 0.007                        |  |
|  |  |                    |                    | g for Schools Block Formu        | IIa (excluding MFG F                     | unding Total) (£)   | 72,261,693                   |  |
|  | e (MFG is set at 0.5%, gains abo   | ove a specific cei | ling may be Cap    | ped and/or Scaled)               |  |                     | 242 120                      |  |
| MFG Funding Total (before<br>Capping Factor (%)  | capping or scaling) (£)<br><b>0.00%</b>  |                    | Scaling Factor (   | %)                               | 100.00%                                  |                     | 242,120                      |  |
| Explanation as to how capping<br>In accordance to the DfE fundi  | and/or scaling has been applied :<br>ng reforms guidance and recommend<br>of their formula funding allocation. S | ded by Bury's Scho | ools' Forum the ca | o has been considered and is se  |  | ıre no schools budg | et gains are                 |  |
|  | L is any amount required to ens  | ure the DfE comr   | mitment to per-p   | upil increases is achieved - the | his is 0.5% per pupil f                  | or 2018/19)         |                              |  |
| Minimum Funding Level if a<br>Amount De-Delegated as re  | · ·  | nd compliance o    | hecked by Educa    | ation & Skills Funding Agenc     | v (ESFA)                                 |                     | 1,150,092<br>-126,494        |  |
| Amount De-Delegated as recommended by Schools Forum and compliance checked by Education & Skills Funding Agency (ESFA) TOTAL FUNDING FOR SCHOOLS BLOCK FORMULA (£) |  |                    |                    |                                  |  |                     | 73,527,411                   |  |
| ACTUAL % DISTRIBUTED THROUGH BASIC ENTITLEMENT   |  |                    |                    |                                  |  |                     | 69.66%                       |  |
|  |  |                    |                    | 9                                | % Pupil Led Funding                      |                     | 87.19%                       |  |
| High Needs Block - 1st £6,000 shortfall + EHCP > £6,000 Top Up Funding       Subject to in-year variation  |  |                    |                    |                                  |  |                     | 3,512,890                    |  |
| High Needs Block - EHCP  |  |                    |                    |                                  |  |                     | 207,312                      |  |
| High Needs Block - Transi<br>High Needs Block - SEN U  | tional High Needs Minimum Fu<br>nit Funding  | maing Level        |                    |                                  |  |                     | 754,090                      |  |
|  | ry Class Funding (including 2,3  | ,& 4 yr olds, Un   | iversal and Exte   | ended Entitlement)               |  |                     | 2,745,318                    |  |
|  | TOTAL SCHOO  | L FUNDING NO       | TIFICATION 202     | 20/21                            |  | 80,747,021          |                              |  |
| Notional SEND Funding w  | ithin delegated budget to supp   | ort ALL pupils     | with SEND when     | her with an approved EHC         | P or not                                 |                     | 8,174,473                    |  |

| -  | School Funding Pr  | oforma 2                                | 020/21            | AC                               | CTUAL                       |                    |                           |
|--|--|---|-------------------|----------------------------------|-----------------------------|--------------------|---------------------------|
| LA Name                                  | Bury   |   |                   |                                  |                             |                    |                           |
|  | TOTAL SECONDAR   | RY SECTOR                               | R                 |                                  | <b>LA Identifier</b><br>URN |                    | ndary                     |
| Pupil Led Factors                        |  |   |                   |                                  |                             |                    |                           |
|  | Factor   | Amount (£                               | ) per pupil       | Pupil Units                      | Sub Total (£)               | Total (£)          | Proportion of funding(%)  |
| Age Weighted Pupil Unit .<br>(AWPU)      | Reception Uplift   | Ye                                      | es                | Number of Pupils                 |                             |                    |                           |
|  | Primary  |   | 3,123.00          | 0                                |                             | 52,207,320         | 69.29%                    |
|  | Key Stage 3  |   | 4,404.00          |                                  | 30,290,712                  | 52,207,520         | 0.009                     |
|  | Key Stage 4  |   | 4,963.00          |                                  | 21,916,608                  |                    | 0.00%                     |
|  | Primary FSM  | 460.00                                  |                   | 2182.70                          | 1,004,042                   |                    |                           |
|  | Secondary FSM<br>Primary FSM Ever 6  | 0.00<br>575.00                          |                   |                                  |                             |                    |                           |
|  | Secondary FSM Ever 6   | 0.00                                    |                   | 2897.18                          | 2,433,630                   | 30<br>0            |                           |
|  | (G) IDACI Score 0.00 - 0.20  | 0.00                                    | 0.00              | 5677.90                          | 0                           |                    |                           |
|  | (F) IDACI Score 0.20 - 0.25  | 215.00                                  |                   | 1002.30                          | 310,713                     | 6,317,400          | 8.71%                     |
|  | (E) IDACI Score 0.25 - 0.30  | 260.00                                  | 415.00            | 1923.63                          | 798,307                     |                    |                           |
|  | (D) IDACI Score 0.30 - 0.40  | 410.00                                  | 580.00            | 661.52                           | 383,682                     |                    |                           |
|  | (C) IDACI Score 0.40 - 0.50  | 445.00                                  | 630.00            | 1208.28                          | 761,215                     |                    |                           |
|  | (B) IDACI Score 0.50 - 0.60  | 475.00                                  | 680.00            | 453.05                           | 308,074                     |                    |                           |
|  | (A) IDACI Score 0.60 - 1   | 620.00                                  | 865.00            | 367.33                           | 317,738                     |                    |                           |
| Looked After Children                    | Not Applicable   | 0.00                                    | 0.00              | 0.00                             | 0                           | C                  | 0.00%                     |
| (LAC)                                    | Low Attainment Primary <73   | 1,095.00                                | 0.00              |                                  |                             |                    |                           |
|  | Secondary pupils not achieving<br>(KS2 level 4 English OR Maths)   | 0.00                                    |                   | 2474.83                          |                             | 4,108,210          | 8.419                     |
| English as an Additional                 | EAL 3 Years Primary  | 550.00                                  | 0.00              |                                  |                             |                    |                           |
| (  | EAL 3 Years Secondary  | 0.00                                    |                   | 242.97                           |                             | 360,814            | 1.36%                     |
|  | Primary pupils starting school outside of normal entry   | 900.00                                  |                   | 0.00                             |                             | 0                  |                           |
| ·  | Secondary pupils starting<br>school outside of normal entry  | 0.00                                    | 1,290.00          |                                  |                             |                    | 0.149                     |
| Other Factors                            | , , , , , , , , , , , , , , , , , , ,  |   |                   |                                  |                             |                    |                           |
| Factor                                   |  | Desci                                   | ription           |                                  | Fixed Sum per<br>School (£) | Total (£)          | Proportion of funding (%) |
| Lump Sum                                 | Primary:   | 64                                      |                   | Secondary: 13                    | 117,800                     | 1,531,400          | 11.15%                    |
| -  | Not Applicable to Bury   |   |                   |                                  |                             | (                  | 0.009                     |
| Fringe Payments                          | Not Applicable to Bury   |   |                   |                                  |                             | C                  | 0.00%                     |
| Split Sites                              | Not Applicable to Bury   |   |                   |                                  |                             | C                  | 0.00%                     |
| Rates                                    | Estimated based on rateable val  | ue increase appl                        | icable            |                                  |                             | 631,471            | 0.93%                     |
| J. J | Not Applicable to Bury   |   |                   |                                  |                             |                    | 0.00%                     |
|  | Not Applicable to Bury   |   |                   |                                  |                             | C                  | 0.00%                     |
| Exceptional circumstances (              | can only be used with prior agree  | ement of Education                      | on & Skills Fundi | ng Agency)                       |                             |                    |                           |
| Circumstance                             | Other Circumstance   | Calculation                             | Details of Calcul | ation                            |                             | Total (£)          | Proportion of funding (%) |
| n/a                                      | n/a  | n/a                                     | n/a               |                                  |                             | (                  |                           |
|  |  |   | Total Funding     | g for Schools Block Formul       | a (excluding MFG F          | unding Total) (f)  | 65,156,61                 |
|  |  |   |                   |                                  |                             | a                  |                           |
|  | e (MFG is set at 0.5%, gains abo   | ove a specific cei                      | ling may be Cap   | bed and/or Scaled)               |                             |                    |                           |
| MFG Funding Total (before of             |  |   | Casling Faster (  |                                  | 400.00%                     |                    | 78,78                     |
| n accordance to the DfE fundin           | <b>0.00%</b><br>and/or scaling has been applied :<br>ng reforms guidance and recommend<br>of their formula funding allocation. S | ded by Bury's Scho                      |                   | o has been considered and is set | <b>100.00%</b>              | re no schools budg | et gains are              |
| · · ·                                    | L is any amount required to ensu   |   |                   |                                  | is is 0.5% per pupil fo     | or 2018/19)        |                           |
| Minimum Funding Level if ap              | oplicable  |   |                   |                                  |                             |                    | 136,51                    |
| Amount De-Delegated as rec               | commended by Schools Forum a   | nd compliance c                         | hecked by Educa   | ation & Skills Funding Agency    | (ESFA)                      |                    | -53,35                    |
|  |  |   | TOTAL F           | JNDING FOR SCHOOLS BL            | OCK FORMULA (£)             |                    | 65,318,55                 |
| ACTUAL                                   |  |   | % D               | STRIBUTED THROUGH BA             | SIC ENTITLEMENT             |                    | 79.93                     |
|  |  |   |                   | %                                | Pupil Led Funding           |                    | 96.44                     |
| High Needs Block - 1st £6                | 000 shortfall + EHCP > £6,000  | Top Up Funding                          |                   | Subject to in-year variation     |                             |                    | 1,821,44                  |
| High Needs Block - EHCP                  |  | 1 1 2 2 2 2 2 2 2 2 2 2 2 2 2 2 2 2 2 2 |                   |                                  |                             |                    | 65,54                     |
| •  | tional High Needs Minimum Fu   | Inding Level                            |                   |                                  |                             |                    |                           |
| High Needs Block - SEN U                 | <b>U</b>   |   |                   |                                  |                             |                    | 323,40                    |
| Early Years Block - Nurser               | y Class Funding (including 2,3   | ,& 4 yr olds, Un                        | iversal and Exte  | ended Entitlement)               |                             |                    |                           |
|  | TOTAL SCHOO  | L FUNDING NO                            | TIFICATION 202    | 20/21                            |                             |                    | 67,528,94                 |
|  |  | ort ALL pupils                          | with SEND when    | her with an approved EHCF        | Por not                     |                    | 6,989,50                  |

| Age Magnet Pup Live         Number of Pupils         Los (Fot (1))         (Fo  | LA Name   | Bury  |                      |                     |                              |                    | COUNC             |                           |
|---|---|---|----------------------|---------------------|------------------------------|--------------------|-------------------|---------------------------|
| Pupil         Pactor         Amount (D) pripil         Pupil Units<br>Number of Pupil         Solution (D)<br>Test (D)         Test (D)         Test (D)         Propertion (D)<br>Propertion (D)           Age: Wordplied Pupil         Image: Pupil         Viet         2.3         (D) 27.200         (D)  |   | TOTAL ALL Schools   | & Academi            | es                  |                              | LA Identifier      | ALL So            | hools                     |
| Factor         Amount (2) pir pirplit         Pupil Units<br>(2)         Subset Frontier<br>(2)         Subset (2)<br>(2)         Total (2)<br>(2)         Program         P  | Pupil Led Factors   |   |                      |                     |                              | URN                | 35                | 1                         |
| Image many part of partial of part of   |   | Factor  | Amount (£)           | ) per pupil         | Pupil Units                  | Sub Total (£)      | Total (£)         | Proportion of             |
| Basic Finitement         Image         1.1200         1577         5.137200         103,42,42         00   |   | Dense for the life  | N.                   | -                   |                              |                    |                   | funding(%)                |
| Image: Sec. 1         1.45.00         0.0077         0.02.02.72         0.03         0.00         0.00           Primary FM         0.00         400.00         5583.36         2.573.08         1         1         0.00           Primary FM         0.00         400.00         5583.36         2.573.08         1         1         0.00         600.00         1         0.00         600.00         1         0.00         600.00         1         0.00         600.00         1         0.00         600.00         1         0.00         1         0.00         1         0.00         1         0.00         1         0.00         1         0.00         1         0.00         1         0.00         1         0.00         1         0.00         0 <td>( - )</td> <td></td> <td>ře</td> <td></td> <td></td> <td>51,217,200</td> <td></td> <td>69.29%</td>  | ( - )   |   | ře                   |                     |                              | 51,217,200         |                   | 69.29%                    |
| Primary FSM         449.00         0.00         550.5.6         2.571.08           Sciencings FSM         0.00         0.00         650.41         4.(33),410           Primary FSM         0.00         0.00         12656,41         4.(33),410           Gin DACI Sprom 0.0 - 0.20         0.00         0.00         13900.30         61         12,658,528         8.71           (i) DACI Sprom 0.0 - 0.20         0.00         0.00         13900.30         61.31,021         12,658,528         8.71           (i) DACI Sprom 0.0 - 0.20         260.00         171.00         12,658,528         8.71           (ii) DACI Sprom 0.0 - 1         620.00         10072.49         375.73         310.07           (iii) DACI Sprom 0.0 - 1         620.00         0.00         0.00         0.00         0.00           Locover Aller Children         Not Applicable         0.00         0.00         0.00         0.00         0.00         0.00           Loc Over Aller Children         Not Applicable anting school         0.00         1.000         7597.70         9.496,821         8.41           Loc Over Aller Children         Not Applicable anting school         0.00         1.000         1.000         1.000         1.000         1.000         1.016   |   |   |                      |                     |                              | 30,290,712         | 103,424,520       | 0.00%                     |
| Bits         Dots         4000         5580.58         2.570.08           Primary FDM Ever 6         0.00         0.00         0560.41         4.530.40           (G) DACI Sceno U20 - 0.20         0.00         0.00         0260.30         0150.41         4.530.40           (G) DACI Sceno U20 - 0.25         2.150.00         3.00.00         2410.53         015.43         015.550.57           (G) DACI Sceno U20 - 0.25         2.150.00         3.00.00         1.250.567         1.550.577           (G) DACI Sceno U20 - 0.26         2.550.00         3.00.00         1.550.567         1.550.567           (G) DACI Sceno U20 - 0.26         4.520.00         550.00         3.070.20         550.00         3.070.20           (LG)         MACI Scene U30 - 0.60         0.00         0.00         0         0.00           LGAI MARCI Distance         Scene U37 yr.257   |   | Key Stage 4   |                      | 4,963.00            | 4416                         | 21,916,608         |                   | 0.00%                     |
| Bit concluy (5M         0.00         400.0  |   | •   |                      |                     | 5593.56                      | 2,573,036          |                   |                           |
| Secondary TSM Even 0         0.00   |   | -   |                      |                     |                              | ,,                 |                   |                           |
| Cite         Cite <t< td=""><td></td><td></td><td></td><td></td><td>6559.41</td><td>4,539,416</td><td></td><td></td></t<>   |   |   |                      |                     | 6559.41                      | 4,539,416          |                   |                           |
| Deprivation         IFI DAG Save 0.20 - 0.25<br>(E) DAG Save 0.20 - 0.25<br>(E) DAG Save 0.20 - 0.04<br>(E) DAG Save 0.20 |   |   |                      |                     | 13909 30                     | 0                  |                   |                           |
| image         image <t< td=""><td>Deprivation</td><td></td><td></td><td></td><td></td><td>613.482</td><td>12,858,928</td><td>8.71%</td></t<>  | Deprivation   |   |                      |                     |                              | 613.482            | 12,858,928        | 8.71%                     |
| (a) (b) (b) (c) (c) (b) (c) (c) (c) (c) (c) (c) (c) (c) (c) (c  |   |   |                      |                     |                              |                    | ,,                |                           |
| (a)         (b) DACI Soro 6.90 - 10         620.00         850.00         872.13         830.718           Looked After Chitime<br>(LAG)         Not Applicable         0.00         0.00         0         0         0.000           Looked After Chitime<br>(LAG)         Not Applicable         0.00         0.00         0.00         0         0         0.000           Low Cast, High Indiceter<br>(LSC) weak Tailment Pfinary -73         1.006.00         0.00         7397.76         9.498.821         8.414           Long Uage (EAL)         EAL 3 Yoars Scoondary         0.00         1.485.00         1504.50         1.274,655         1.366           Lang Uage (EAL)         EAL 3 Yoars Scoondary         0.00         1.280.00         46.57         41.910         0.144           Mobility         Scoondary publis stating school         0.00         1.280.00         46.57         41.910         9.476.60         9.476.60         11.157           Spars Pinary         Not Applicable to Bury         0.00         1.280.00         1.280.00         1.175.00         9.070.00         1.0167           Spars Pinary         Not Applicable to Bury         0.00         1.280.00         1.280.00         1.175         0.007         0.007           Spars Pinary         Not Applicable to   |   | · ,   |                      |                     | 1721.75                      |                    |                   |                           |
| (A)         DAC         Source 1         69.000         865.00         872.13         590,718           (LAC)         Not Applicable         0.00         0.00         0.00         0.00         0.00           Low Prior Attainment (LPA)         WATtainment (LPA)         WATtainment (LPA)         0.00 Attainment (LP  |   | (C) IDACI Score 0.40 - 0.50   | 445.00               | 630.00              |                              | 1,565,741          |                   |                           |
| Locked After Children         Mor Applicable         0.00         0.00         0         0         0.00           Low Prior Attainment (LPA)         Low Xitainment (Priory 273         1.085.00         0.00         7397.76         9.498.821         8.415           Low Cost, High Incidence         Scondary pupils and caliciving         0.00         1.680.00         7397.76         9.498.821         8.415           English as an Addisonal         EA.3. Years Primary         550.00         0.00         1.690.00         1.274.655         1.365           Language (EAL)         EA.3. Years Primary         0.00         0.00         46.57         41,910         0.147           Mobility         Outside of normal circly         0.00         1.280.00         46.57         41,910         0.147           Other Factors         Description         Fixed Sum por<br>School (f)         Total (f)         Proportion o<br>fixed Sum por<br>School (f)         7011(f)         9.070.600         11.17.800         9.070.600         11.157           Sonaraty         Not Applicable to Bury         G         0.007         0         0.007         0         0.007           Split Sites         Not Applicable to Bury         G         0.007         0         0.007         0         0.007         0<  |   | · ,   |                      |                     |                              |                    |                   |                           |
| (LAC)         (bx Applicable 0         0.00         0.00         0         0.00         0.00         0.00         0.00           Law Prior Attainment Primary -73         1.086.00         1.080.00         7397.76         9.498.821         8.415           CLCH JESNO         Secondary pupils and achieving<br>LCH JS ENO         0.00         1.080.00         1.904.50         1.274,655         1.364           Language (EAL)         EAL Stream Primary<br>EAL Stream Primary         0.00         1.485.00         1.904.50         1.274,655         1.364           Language (EAL)         Primary pupils starting<br>school outside of normal entry         0.00         1.280.00         1.904.50         1.274,655         1.364           Mobility         Primary pupils starting<br>school outside of normal entry         0.00         1.280.00         45.57         41.910         0.44           Sparaty         Not Applicable to Bury         0.00         1.280.00         0         0.00           Lung Sum         Primary pupils starting school         0.00         1.280.00         0.000         0.000           Sparaty         Not Applicable to Bury         0         0         0.000         0.000         0.000         0.000         0.000         0.000         0.0000         0.0000         0.000 <td></td> <td>(A) IDACI Score 0.60 - 1</td> <td>620.00</td> <td>865.00</td> <td>872.13</td> <td>630,718</td> <td></td> <td></td>  |   | (A) IDACI Score 0.60 - 1  | 620.00               | 865.00              | 872.13                       | 630,718            |                   |                           |
| Law Prior Attainment (LPA)         Low Attainment (LPA) <thlow (lpa)<="" attainment="" th=""> <thlow< td=""><td></td><td>Not Applicable</td><td>0.00</td><td>0.00</td><td>0.00</td><td>0</td><td>0</td><td>0.00%</td></thlow<></thlow>  |   | Not Applicable  | 0.00                 | 0.00                | 0.00                         | 0                  | 0                 | 0.00%                     |
| Low Code, High Indications         Secondary puts is not achieving<br>(KC2 Uewei 4 English OK Maths)         0.00         1.660.00         7397.76         9.498.821         8.411           English as an Additional<br>Language (EAL)         EAL 3 Years Secondary         0.00         1.865.00         1904.50         1.274,855         1.361           Mobility         EAL 3 Years Secondary         0.00         1.485.00         1904.50         1.274,855         1.361           Mobility         EAL 3 Years Secondary         0.00         1.485.00         46.57         41,910         0.145           Other Factors         Description         Fixed Sam por<br>School (outside of normal entry)         0.00         1.280.00         46.57         41,910         0.145           Other Factors         Description         Fixed Sam por<br>School (bit)         Total (k)         Proportion of<br>tonding (%)         0.000           Sparisly         Not Applicable to Bury         0         0.000         0.000         0.000           Sparisly         Not Applicable to Bury         0         0.000         0.000         0.000         0.000           Sparisly         Not Applicable to Bury         0         0.000         0.000         0.000         0.000         0.000         0.000         0.000         0.000  |   | Low Attainment Primary <73  | 1,095.00             | 0.00                |                              |                    |                   |                           |
| Language (EAL)         EAL 3 Years Secondary         0.00         1.485.00         1904.50         1,274,655         1.365           Mobility         EAL 3 Years Secondary         0.00         1.485.00         0.00         0.485.00         0.00           Mobility         Secondary pupils starting school outside of normal entry         0.00         1.280.00         46.57         41.910         0.143           Other Factors         Factor         Description         Fixed Sum per School (E)         Total (E)         Proportion of runding (%)           Lump Sum         Primary:         64         Secondary:         13         117.800         9.070.600         1.155           Sparsity         Not Applicable to Bury         0         0.000<   | Low Cost, High Incidence  |   | 0.00                 | 1,660.00            | 7397.76                      | 9,49               | 9,498,821         |                           |
| Language (EAL)       EAL 3 Years Secondary       0.00       1.485.00       0.00         Mobility       Primary pupils starting school       900.00       0.00       48.57       41,910       0.145         Other Factors       Secondary pupils starting on the school end of the schoo   |   | EAL 3 Years Primary   | 550.00               | 0.00                | 1904 50                      | 1.27               | 4.655             | 1.36%                     |
| Mobility         outside of normal entry         0.0.000         0.0.000<   |   |   | 0.00                 | 1,485.00            |                              | .,                 | .,                |                           |
| school outside of normal ontry         0.00         1,240,00         Image: Comparison of school outside of normal ontry         Proprint of funding (%)           Space         Description         Fixed Sum per School (%)         Total (%)         Proprint of funding (%)           Space         Prime Payments         Not Applicable to Bury         0         0.000           Sprately         Not Applicable to Bury         0         0.000         0.000           Sprately         Not Applicable to Bury         0         0.000         0.000           Sprately         Not Applicable to Bury         0         0.000         0.000           Sprate         Other Circumstance         Calculation         Details of Calculation         Total (%)         Proportion of funding (%)           Not Applicable to Bury         nd'a         nd'a         nd'a         Nd'a         0         0.000           Exceptional circumstance         Other Circumstance         Calculation         Details of Calculation         Total (%) <td></td> <td>outside of normal entry</td> <td></td> <td></td> <td>46.57</td> <td>41</td> <td colspan="2">41,910</td>  |   | outside of normal entry   |                      |                     | 46.57                        | 41                 | 41,910            |                           |
| Factor         Description         Fixed Sum per<br>School (€)         Total (€)         Proportion o<br>funding (%)           Lump Sum         Primary:         64         Secondary:         13         117,600         9,070,600         11.157           Sparsity         Not Applicable to Bury         0         0.000         0.000         0.000           Fringe Payments         Not Applicable to Bury         0         0.000         0.000         0.000           Sparsity         Not Applicable to Bury         0         0.000   |   |   | 0.00                 | 1,290.00            |                              |                    |                   |                           |
| Pactor       Description       School (£)       Potal (£)       funding (%)         Lump Sum       Primay: 64       Secondary: 13       117.800       9.070.600       11.157         Sparaity       Not Applicable to Bury       0       0.000       0.000       0.000         Split Sites       Not Applicable to Bury       0       0.000       0.000       0.000         Rates       Estimated based on rateable value increase applicable       1,248,874       0.000       0.000         Sixth Form       Not Applicable to Bury       0       0.000       0.000         Sixth Form       Not Applicable to Bury       0       0.000       0.000         Exceptional circumstances (can only be used with prior agreement of Educulation & Skills Funding Agency)       0       0.000         Circumstance       Other Circumstance       Calculation       Details of Calculation       Total (£)       Proportion on funding (M) 0.000         Mnimum Funding Guarantee (MFG is set at 0.5%, gains above a specific ceiling may be Capped and/or Scaled)       100.00%       137.418.30       137.418.30         Mnimum Funding Level (MFL is any amount required to ensure the DE commitment to per-pupil increases is achieved - this is 0.5% per upil for 2018/19       117.486.46       12.86.60         Mnimum Funding Level (MFL is any amount required to ensure the DE commitm   | Other Factors   |   |                      |                     |                              |                    |                   |                           |
| Sparsity         Not Applicable to Bury         0         0.000           Fringe Payments         Not Applicable to Bury         0         0.000           Rates         Estimated based on rateable value increase applicable         1,248,874         0.933           PFI funding         Not Applicable to Bury         0         0.000           Stats         Estimated based on rateable value increase applicable         1,248,874         0.933           PFI funding         Not Applicable to Bury         0         0.000           Stath Form         Not Applicable to Bury         0         0.000           Stath Form         Not Applicable to Bury         0         0.000           Circumstance         Other Circumstance         Calculation         Details of Calculation         Total (£)         Proportion of funding (%)           Circumstance         Other Circumstance         Calculation         Details of Calculation         137.418,30           Minimum Funding Guarantee (MFG is set at 0.5%, gains above a specific ceiling may be Capped and/or Scaled)         137.418,30         309.90         320.90           Evaluation as to how caoping and/or scaling has been analy: in accordance and the DFL unding froms guidance and necommende to BL unding allocation. Scaling Factor (%)         100.00%         320.90           Accordance in the DFL commany andor scali   | Factor  |   | Descr                | iption              |                              |                    | Total (£)         | Proportion of funding (%) |
| Pringe Payments       Not Applicable to Bury       0       0.000         Split Sites       Not Applicable to Bury       0       0.000         Rates       Estimated based on rateable value increase applicable       1,248,874       0.937         Rates       Estimated based on rateable value increase applicable       0       0.000         Sixth Form       Not Applicable to Bury       0       0.000         Sixth Form       Not Applicable to Bury       0       0.000         Exceptional circumstances (can only be used with prior agreement of Education & Skills Funding Agency)       0       0.000         Circumstance       Other Circumstance       Calculation       Details of Calculation       Total (£)       Proportion of funding (%)         n/a       n/a       n/a       n/a       n/a       0       0.000         Total Funding for Schools Block Formula (excluding MFG Funding Total) (£)       137.418,30         Minimum Funding Guarantee (MFG is set at 0.5%, gains above a specific ceiling may be Capped and/or Scaled)       MFG Funding Total (before capping or scaling) (£)       320.90         Capping Factor (%)       0.00%       Scaling Factor (%)       100.00%       320.90         Capping Factor (%)       0.00%       Scaling Factor (%)       100.00%       1320.90         Cap   | Lump Sum  | Primary:  | 64                   |                     | Secondary: 13                | 117,800            | 9,070,600         | 11.15%                    |
| Split Sites       Not Applicable to Bury       0       0.007         Rates       Estimated based on rateable value increase applicable       1,248,874       0.937         PFI funding       Not Applicable to Bury       0       0.007         Solith Form       Not Applicable to Bury       0       0.007         Exceptional circumstances (can only be used with prior agreement of Education & Skills Funding Agency)       Total (£)       Proportion of funding (%)         N/a       n/a       n/a       n/a       0       0.007         Minimum Funding Guarantee (MFG is set at 0.5%, gains above a specific ceiling may be Capped and/or Scaled)       Total Funding for Schools Block Formula (excluding MFG Funding Total) (£)       137,418,30         Minimum Funding Love (MFG is set at 0.5%, gains above a specific ceiling may be Capped and/or Scaled)       Minimum Funding Love (MFG is any amount required to ensure the cap has been considered and is set at 0% in order to ensure no schools budget gains are allocated.         Minimum Funding Level (MFL is any amount required to ensure the DE commitment to per-pupil increases is achieved - this is 0.5% per pupil of 2018/19)       11,286,60         Minimum Funding Level (MFL is any amount required to ensure the DE commitment to per-pupil increases is achieved - this is 0.5% per pupil of 2018/19)       11,286,60         Minimum Funding Level (MFL is any amount required to ensure the DE commitment to per-pupil increases is achieved - this is 0.5% per pupil of 2018/19)       12,86,  |   |   |                      |                     |                              |                    | 0                 | 0.00%                     |
| Rates       Estimated based on rateable value increase applicable       1,248,874       0.933         PFI funding       Not Applicable to Bury       0       0.000         Sixth Form       Not Applicable to Bury       0       0.000         Sixth Form       Not Applicable to Bury       0       0.000         Circumstances (can only be used with prior agreement of Education & Skills Funding Agency)       Proportion or funding (%)       Proportion or funding (%)         Circumstance       Other Circumstance       Calculation       Details of Calculation       Total (£)       Proportion or funding (%)         Minimum Funding Guarantee (MFG is set at 0.5%, gains above a specific ceiling may be Capped and/or Scaled)       0       0.000         MFG Funding Total (before capping or scaling) (£)       Scaling Factor (%)       100.00%       320,90         Capping Factor (%)       0.00%       Scaling Factor (%)       100.00%       Scaling set at 10% in order to ensure no schools budget gains are capped and they receive 10% of their formula funding allocation. Scaling is set at 10% in order to ensure no schools budget gains are capped and they receive 10% of their formula funding allocation. Scaling is set at 10% in order to ensure no schools budget gains are capped and they receive 10% of their formula funding allocation. Scaling is set at 10% in order to ensure no schools budget gains are capped and they receive 10% of their formula funding allocation. Scaling is set at 10% in order to ensure no schools budget gains are capped and they recei   | <u> </u>  |   |                      |                     |                              |                    | 0                 |                           |
| PFI lunding       Not Applicable to Bury       0       0.005         Sixth Form       Not Applicable to Bury       0       0.005         Exceptional circumstances (can only be used with prior agreement of Education & Skills Funding Agency)       Total (£)       Proportion o funding (%)         n/a       n/a       n/a       n/a       0       0.005         Minimum Funding Guarantee (MFG is set at 0.5%, gains above a specific ceiling may be Capped and/or Scaled)       Total (£)       137.418,30         Minimum Funding Guarantee (MFG is set at 0.5%, gains above a specific ceiling may be Capped and/or Scaled)       320,90       320,90         MFG Funding Total (before capping or scaling) (£)       Scaling Factor (%)       100.00%       320,90         Exapped and they receive 100% of their formula (unding allocation. Scaling is set at 10% to ensure al funding gains are allocated.       11,286,60       Amount De-Delegated as recommended by Sury's Schools' Forum the cap has been considered and is set at 0% in order to ensure no schools budget gains are allocated.         Minimum Funding Level (MFL is any amount required to ensure the DE commitment to per-pupil increases is achieved - this is 0.5% per pupil for 2018/19)       11,286,60         Minimum Funding Level (MFL is any amount required to ensure the DE commitment to per-pupil increases is achieved - this is 0.5% per pupil for 2018/19)       1138,845,97         ACTUAL       TOTAL FUNDING FOR SCHOOLS BLOCK FORMULA (£)       1338,845,97  |   |   | uo incroaso appli    | cablo               |                              |                    | 1 248 874         |                           |
| Sixth Form       Not Applicable to Bury       0       0.000         Exceptional circumstances (can only be used with prior agreement of Education & Skills Funding Agency)       Total (£)       Proportion o         Circumstance       Other Circumstance       Calculation       Details of Calculation       Total (£)       Proportion o         n/a       n/a       n/a       n/a       0       0.000         Total Funding for Schools Block Formula (excluding MFG Funding Total) (£)       137,418,30         Minimum Funding Guarantee (MFG is set at 0.5%, gains above a specific ceiling may be Capped and/or Scaled)       320,90         Capping Factor (%)       0.00%       Scaling Factor (%)       100.00%         Exceptional and/or scaling in the been applied :       in accordance to the Dif Lunding reforms guidance and recommended by Bury's Schools' Forum the cap has been considered and is set at 0% in order to ensure no schools budget gains are allocated.         Minimum Funding Level (MFL is any amount required to ensure the DFE commitment to per-pupil increases is achieved - this is 0.5%, per pupil for 2018/19)       1,286,60         Amount De-Delegated as recommended by Schools Forum and compliance checked by Education & Skills Funding Agency (ESFA)       -179,84         ActTUAL       * DISTRIBUTED THROUGH BASIC ENTITLEMENT       7,449'         % DISTRIBUTED THROUGH BASIC ENTITLEMENT       7,34,33         High Needs Block - 1st £6,000 shortfa   |   |   | ue increase appli    | Cable               |                              |                    | 1,240,074         |                           |
| Exceptional circumstances         Can only be used with prior agreement of Education & Skills Funding Agency)         Total (£)         Proportion o<br>funding (%)           Circumstance         Other Circumstance         Calculation         Details of Calculation         Total (£)         Proportion o<br>funding (%)           n/a         n/a         n/a         n/a         0         0.005           Total Funding for Schools Block Formula (excluding MFG Funding Total) (£)         137,418,30           Minimum Funding Guarantee (MFG is set at 0.5%, gains above a specific ceiling may be Capped and/or Scaled)         320,90           MFG Funding Total (before capping or scaling) (£)         320,90           Capping Factor (%)         0.00%         Scaling Factor (%)         100.00%           Exclanation as to how capping and/or scaling has been applied?         inaccordence to the DE funding reforms guidance and recommended by Bury's Schools' Forum the cap has been considered and is set at 0% in order to ensure no schools budget geins are<br>capped and they receive 100% of their formula funding allocation. Scaling is set at 100% to ensure all funding gains are ellocated.         innimum Funding Level (MFL is any amount required to ensure the DFE committment to per-pupil increases is achieved - this is 0.5% per pupil for 2018/19)         innimum Funding Level (MFL is any amount required to ensure the DFE committment to per-pupil increases is achieved - this is 0.5% per pupil for 2018/19)         innimum Funding Level (MFL is any amount required to ensure the DFE committment to per-pupil increases is achieved  |   |   |                      |                     |                              |                    | 0                 | 0.00%                     |
| Circumstance       Other Circumstance       Calculation       Details of Calculation       Total (±)       funding (%)         n/a       n/a       n/a       n/a       n/a       0       0.005         Total Funding for Schools Block Formula (excluding MFG Funding Total) (£)       137,418,30         Minimum Funding Guarantee (MFG is set at 0.5%, gains above a specific ceiling may be Capped and/or Scaled)       320,90         MFG Funding Total (before capping or scaling) (£)       Scaling Factor (%)       100.00%         Capping Factor (%)       0.00%       Scaling Factor (%)       100.00%         Keplanation as to how capping and/or scaled has been applied:       In accordance to the DE funding reforms guidance and recommended by Bury's Schools' Forum the cap has been considered and is set at 0% in order to ensure no schools budget geins are capped and they receive 100% of their formula funding allocation. Scaling is set at 100% to ensure all funding gains are allocated.       11,286,60         Minimum Funding Level if applicable       1,286,60       11,286,60         Anount De-Delegated as recommended by Schools Forum and compliance checked by Education & Schliß Funding Agency (ESFA)       -119,84         Anount De-Delegated as recommended by Schools Forum and compliance checked by Education & Schliß Funding Agency (ESFA)       -119,84         ActTUAL       Yo DISTRIBUTED THROUGH BASIC ENTITLEMENT       74.499         % Pupil Led Funding       91,543 </td <td></td> <td></td> <td>ement of Education</td> <td>on &amp; Skills Fundir</td> <td>ng Agency)</td> <td></td> <td>-</td> <td></td>  |   |   | ement of Education   | on & Skills Fundir  | ng Agency)                   |                    | -                 |                           |
| n/a       n/a       n/a       n/a       n/a       n/a       0       0.005         Total Funding for Schools Block Formula (excluding MFG Funding Total) (£)       137,418,30         Minimum Funding Guarantee (MFG is set at 0.5%, gains above a specific ceiling may be Capped and/or Scaled)       320,90         MEG Funding Total (before capping or scaling) (£)       320,90         Capping Factor (%)       0.00%       Scaling Factor (%)       100.00%         In accordance to the DFE funding reforms guidance and recommended by Bury's Schools' Forum the cap has been considered and is set at 0% in order to ensure no schools budget gains are capped and they receive 100% of their formula funding allocation. Scaling is set at 100% to ensure all funding gains are allocated.       1,286,60         Minimum Funding Level (MFL is any amount required to ensure the DFE commitment to per-pupil increases is achieved - this is 0.5% per pupil for 2018/19)       -1179,84         Minimum Funding Level if applicable       TOTAL FUNDING FOR SCHOOLS BLOCK FORMULA (£)       138,845,97         Actual       % Distributed Funding       91,544         Minimum Funding Level if applicable       *179,84       % 199,90         Actual       % Distributed Funding       91,544         Minimum Funding Level is applicable       *179,84       % 199,1544         Actual       % Notified Formula       \$334,33         Migh Needs Block - 1st £6,   | Circumstance  | Other Circumstance  | Calculation          | Details of Calcula  | ation                        |                    | Total (£)         | Proportion of funding (%) |
| Minimum Funding Guarantee (MFG is set at 0.5%, gains above a specific ceiling may be Capped and/or Scaled)       320,90         Capping Factor (%)       0.00%       Scaling Factor (%)       100.00%         Explanation as to how capping and/or scaling has been applied :       100.00%       Scaling Factor (%)       100.00%         In accordance to the DIE funding reforms guidance and recommended by Bury's Schools' Forum the cap has been considered and is set at 0% in order to ensure no schools budget gains are capped and they receive 100% of their formula funding allocation. Scaling is set at 100% to ensure all funding gains are allocated.       11,286,60         Minimum Funding Level (MFL is any amount required to ensure the DIE commitment to per-pupil increases is achieved - this is 0.5% per pupil for 2018/19)       1,286,60         Minimum Funding Level (MFL is any amount required to ensure the DIE commitment to per-pupil increases is achieved - this is 0.5% per pupil for 2018/19)       1,286,60         Minimum Funding Level (MFL is any amount required to ensure and compliance checked by Education & Skills Funding Agency (ESFA)       -179,84         Actrual       Yo DISTRIBUTED THROUGH BASIC ENTITLEMENT       74.499         Ming Needs Block - 1st £6,000 shortfall + EHCP > £6,000 Top Up Funding       Subject to in-year variation       5,334,33         High Needs Block - EHCP Volumes Top Up Funding       Subject to in-year variation       5,334,33         High Needs Block - Transitional High Needs Minimum Funding Level       1,077,49       1,077,49     <   | n/a   | n/a   | n/a                  | n/a                 |                              |                    | 0                 | 0.00%                     |
| MFG Funding Total (before capping or scaling) (£)       320,90         Capping Factor (%)       0.00%       Scaling Factor (%)       100.00%         Explanation as to how capping and/or scaling has been applied :       In accordance to the DIE funding reforms guidance and recommended by Bury's Schools' Forum the cap has been considered and is set at 0% in order to ensure no schools budget gains are capped and they receive 100% of their formula funding allocation. Scaling is set at 100% to ensure all funding gains are allocated.         Minimum Funding Level (MFL is any amount required to ensure the DIE commitment to per-pupil increases is achieved - this is 0.5% per pupil for 2018/19)       1,286,60         Minimum Funding Level if applicable       1,286,60         Amount De-Delegated as recommended by Schools Forum and compliance checked by Education & Skills Funding Agency (ESFA)       -179,84         ACTUAL       YOTAL FUNDING FOR SCHOOLS BLOCK FORMULA (£)       138,845,97         Migh Needs Block - 1st £6,000 shortfall + EHCP > £6,000 Top Up Funding       Subject to in-year variation       5,334,33         High Needs Block - EHCP Volumes Top Up Funding       Subject to in-year variation       5,334,33         High Needs Block - SEN Unit Funding       272,85       1,077,49         Early Years Block - Nursery Class Funding (including 2,3,& 4 yr olds, Universal and Extended Entitlement)       2,745,31   |   |   |                      | Total Funding       | for Schools Block Formul     | a (excluding MFG F | unding Total) (£) | 137,418,30                |
| Capping Factor (%)       100.00%         Explanation as to how capping and/or scaling has been applied :       In accordance to the DIE funding reforms guidance and recommended by Bury's Schools' Forum the cap has been considered and is set at 0% in order to ensure no schools budget gains are capped and they receive 100% of their formula funding allocation. Scaling is set at 100% to ensure all funding gains are allocated.         Minimum Funding Level (MFL is any amount required to ensure the DIE commitment to per-pupil increases is achieved - this is 0.5% per pupil for 2018/19)         Minimum Funding Level if applicable       1,286,60         Amount De-Delegated as recommended by Schools Forum and compliance checked by Education & Skills Funding Agency (ESFA)       -179,84         ACTUAL       TOTAL FUNDING FOR SCHOOLS BLOCK FORMULA (£)       138,845,97         ACTUAL       % DISTRIBUTED THROUGH BASIC ENTITLEMENT       74.499         % Pupil Led Funding       91.54%         High Needs Block - 1st £6,000 shortfall + EHCP > £6,000 Top Up Funding       Subject to in-year variation       5,334,33         High Needs Block - EHCP Volumes Top Up Funding       Subject to in-year variation       272,85         High Needs Block - SEN Unit Funding       1,077,49       272,85         High Needs Block - SEN Unit Funding       1,077,49       2,745,31  | Minimum Funding Guarante  | e (MFG is set at 0.5%, gains abo  | ve a specific ceil   | ing may be Capp     | ed and/or Scaled)            |                    |                   |                           |
| Explanation as to how capping and/or scaling has been applied :       In accordance to the DIE funding reforms guidance and recommended by Bury's Schools' Forum the cap has been considered and is set at 0% in order to ensure no schools budget gains are capped and they receive 100% of their formula funding allocation. Scaling is set at 100% to ensure all funding gains are allocated.         Minimum Funding Level (MFL is any amount required to ensure the DfE commitment to per-pupil increases is achieved - this is 0.5% per pupil for 2018/19)       1,286,60         Minimum Funding Level if applicable       1,286,60         Amount De-Delegated as recommended by Schools Forum and compliance checked by Education & Skills Funding Agency (ESFA)       -179,84         ACTUAL       * DISTRIBUTED THROUGH BASIC ENTITLEMENT       74.499         Migh Needs Block - 1st £6,000 shortfall + EHCP > £6,000 Top Up Funding       Subject to in-year variation       5,334,33         High Needs Block - Transitional High Needs Minimum Funding Level       1,077,49       272,85         High Needs Block - SEN Unit Funding       1,077,49       2,745,31         High Needs Block - SEN Unit Funding       1,077,49       2,745,31   | MFG Funding Total (before                                       | capping or scaling) (£)   |                      |                     |                              |                    |                   | 320,90                    |
| In accordance to the DfE funding reforms guidance and recommended by Bury's Schools' Forum the cap has been considered and is set at 0% in order to ensure no schools budget gains are capped and they receive 100% of their formula funding allocation. Scaling is set at 100% to ensure all funding gains are allocated.  Minimum Funding Level (MFL is any amount required to ensure the DfE commitment to per-pupil increases is achieved - this is 0.5% per pupil for 2018/19)  Minimum Funding Level if applicable  Amount De-Delegated as recommended by Schools Forum and compliance checked by Education & Skills Funding Agency (ESFA)  ACTUAL  TOTAL FUNDING FOR SCHOOLS BLOCK FORMULA (£)  138,845,97  ACTUAL  ACTUAL  TOTAL FUNDING FOR SCHOOLS BLOCK FORMULA (£)  High Needs Block - 1st £6,000 shortfall + EHCP > £6,000 Top Up Funding  Kubject to in-year variation  Subject to in-year variation  Subject to in-year variation  Actual  High Needs Block - SEN Unit Funding  Level  A transitional High Needs Minimum Funding Level  High Needs Block - Nursery Class Funding (including 2,3,& 4 yr olds, Universal and Extended Entitlement)  Actual  Actua  |   |   |                      | Scaling Factor (%   | %)                           | 100.00%            |                   |                           |
| Minimum Funding Level if applicable       1,286,60         Amount De-Delegated as recommended by Schools Forum and compliance checked by Education & Skills Funding Agency (ESFA)       -179,84         TOTAL FUNDING FOR SCHOOLS BLOCK FORMULA (£)         ACTUAL       % DISTRIBUTED THROUGH BASIC ENTITLEMENT       74.499         % Pupil Led Funding       91.549         High Needs Block - 1st £6,000 shortfall + EHCP > £6,000 Top Up Funding       Subject to in-year variation       5,334,33         High Needs Block - Transitional High Needs Minimum Funding Level       1       1,077,49         High Needs Block - SEN Unit Funding       1,077,49       2,745,31         Early Years Block - Nursery Class Funding (including 2,3,& 4 yr olds, Universal and Extended Entitlement)       2,745,31  | In accordance to the DfE fundin<br>capped and they receive 100% | ng reforms guidance and recommend<br>of their formula funding allocation. S | caling is set at 100 | % to ensure all fun | nding gains are allocated.   |                    |                   | et gains are              |
| Amount De-Delegated as recommended by Schools Forum and compliance checked by Education & Skills Funding Agency (ESFA)       -179,84         ACTUAL       TOTAL FUNDING FOR SCHOOLS BLOCK FORMULA (£)       138,845,97         ACTUAL       % DISTRIBUTED THROUGH BASIC ENTITLEMENT       74.499         % Pupil Led Funding       91.549         High Needs Block - 1st £6,000 shortfall + EHCP > £6,000 Top Up Funding       Subject to in-year variation       5,334,33         High Needs Block - EHCP Volumes Top Up Funding       Subject to in-year variation       272,85         High Needs Block - SEN Unit Funding       1,077,49       1,077,49         Early Years Block - Nursery Class Funding (including 2,3,& 4 yr olds, Universal and Extended Entitlement)       2,745,31  | <b>v</b> ,  | · ·   |                      | nitment to per-pu   |                              |                    | 51 2016/19)       | 1 286 60                  |
| ACTUAL       TOTAL FUNDING FOR SCHOOLS BLOCK FORMULA (£)       138,845,97         ACTUAL       % DISTRIBUTED THROUGH BASIC ENTITLEMENT       74.499         % Pupil Led Funding       91.549         High Needs Block - 1st £6,000 shortfall + EHCP > £6,000 Top Up Funding       Subject to in-year variation       5,334,33         High Needs Block - EHCP Volumes Top Up Funding       Subject to in-year variation       272,85         High Needs Block - Transitional High Needs Minimum Funding Level       11,077,49         High Needs Block - SEN Unit Funding       1,077,49         Early Years Block - Nursery Class Funding (including 2,3,& 4 yr olds, Universal and Extended Entitlement)       2,745,31   |   | · ·   | nd compliance cl     | hecked by Educa     | tion & Skills Funding Agency | (ESFA)             |                   |                           |
| ACTUAL       % DISTRIBUTED THROUGH BASIC ENTITLEMENT       74.499         % Pupil Led Funding       91.549         High Needs Block - 1st £6,000 shortfall + EHCP > £6,000 Top Up Funding       Subject to in-year variation       5,334,33         High Needs Block - 1st £6,000 shortfall + EHCP > £6,000 Top Up Funding       Subject to in-year variation       5,334,33         High Needs Block - EHCP Volumes Top Up Funding       Subject to in-year variation       272,85         High Needs Block - Transitional High Needs Minimum Funding Level       1,077,49         High Needs Block - SEN Unit Funding       1,077,49         Early Years Block - Nursery Class Funding (including 2,3,& 4 yr olds, Universal and Extended Entitlement)       2,745,31   |   |   |                      |                     |                              |                    |                   |                           |
| Wigh Needs Block - 1st £6,000 shortfall + EHCP > £6,000 Top Up Funding       Subject to in-year variation       5,334,33         High Needs Block - EHCP Volumes Top Up Funding       Subject to in-year variation       5,334,33         High Needs Block - EHCP Volumes Top Up Funding       272,85         High Needs Block - Transitional High Needs Minimum Funding Level       1,077,49         High Needs Block - SEN Unit Funding       1,077,49         Early Years Block - Nursery Class Funding (including 2,3,& 4 yr olds, Universal and Extended Entitlement)       2,745,31   | ACTUAL  |   |                      |                     |                              | ( )                |                   |                           |
| High Needs Block - 1st £6,000 shortfall + EHCP > £6,000 Top Up Funding       Subject to in-year variation       5,334,33         High Needs Block - EHCP Volumes Top Up Funding       272,85         High Needs Block - Transitional High Needs Minimum Funding Level       1,077,49         High Needs Block - SEN Unit Funding       1,077,49         Early Years Block - Nursery Class Funding (including 2,3,& 4 yr olds, Universal and Extended Entitlement)       2,745,31  |   |   |                      | ,, ,,               |                              |                    |                   | 91.54%                    |
| High Needs Block - EHCP Volumes Top Up Funding       272,85         High Needs Block - Transitional High Needs Minimum Funding Level       1000000000000000000000000000000000000  | High Needs Block - 1st ff                                       | 000 shortfall + FHCP - 56 000   | Top IIn Funding      |                     |                              | 5                  |                   |                           |
| High Needs Block - Transitional High Needs Minimum Funding Level         High Needs Block - SEN Unit Funding         Early Years Block - Nursery Class Funding (including 2,3,& 4 yr olds, Universal and Extended Entitlement)  | <u> </u>  |   |                      |                     |                              |                    |                   |                           |
| High Needs Block - SEN Unit Funding       1,077,49         Early Years Block - Nursery Class Funding (including 2,3,& 4 yr olds, Universal and Extended Entitlement)       2,745,31   |   |   | nding Level          |                     |                              |                    |                   | ,                         |
| Early Years Block - Nursery Class Funding (including 2,3,& 4 yr olds, Universal and Extended Entitlement) 2,745,31  |   | <b>_</b>  |                      |                     |                              |                    |                   | 1,077,49                  |
| TOTAL SCHOOL FUNDING NOTIFICATION 2020/21 148,275,96  | Early Years Block - Nurse                                       | ry Class Funding (including 2,3   | ,& 4 yr olds, Un     | iversal and Exte    | ended Entitlement)           |                    |                   | 2,745,31                  |
|   |   | TOTAL SCHOO   | L FUNDING NO         | TIFICATION 202      | 0/21                         |                    |                   | 148.275.96                |

| Costc   | School Name                    | 2020/21<br>Funding £ | 2020/21<br>Balance £ | 2020/21<br>Balance % | 6% 9%<br>Threshold | Above<br>Threshold |
|---------|--------------------------------|----------------------|----------------------|----------------------|--------------------|--------------------|
| DH40040 | The Elton High                 | 5,911,981            | 173,557              | 2.94%                | 354,719            | 0                  |
| DH40050 | Manchester Mesivta             | 1,157,975            | 112,172              | 9.69%                | 69,478             | 42,694             |
| DH40070 | The Derby High                 | 5,739,363            | 850,736              | 14.82%               | 344,362            | 506,374            |
| DH40220 | Parrenthorn High               | 5,645,833            | 358,042              | 6.34%                | 338,750            | 19,292             |
| DH40250 | Philips High                   | 5,301,760            | 465,227              | 8.77%                | 318,106            | 147,121            |
| DH46030 | Bury C of E High               | 4,499,871            | 533,119              | 11.85%               | 269,992            | 263,127            |
| DH46060 | St Monica's RC High            | 2,067,775            | 162,682              | 7.87%                | 124,067            | 38,616             |
| DH46070 | St Gabriel's RC High           | 3,638,780            | 716,973              | 19.70%               | 218,327            | 498,646            |
| DN10030 | Hoyle Nursery School           | 700,413              | 79,814               | 11.40%               | 63,037             | 16,777             |
| DP20060 | Fairfield Community Primary    | 1,327,637            | 126,523              | 9.53%                | 119,487            | 7,036              |
| DP20120 | Greenhill Primary              | 1,028,535            | 128,924              | 12.53%               | 92,568             | 36,356             |
| DP20130 | Chantlers Primary              | 1,207,452            | 68,872               | 5.70%                | 108,671            | 0                  |
| DP20140 | Woodbank Primary               | 1,406,587            | 83,403               | 5.93%                | 126,593            | 0                  |
| DP20150 | Chesham Primary                | 1,537,986            | 31,571               | 2.05%                | 138,419            | 0                  |
| DP20190 | Old Hall Primary               | 901,935              | 104,569              | 11.59%               | 81,174             | 23,395             |
| DP20200 | Lowercroft Primary             | 1,023,703            | 14,600               | 1.43%                | 92,133             | 0                  |
| DP20250 | Hazlehurst Community Primary   | 865,760              | 31,834               | 3.68%                | 77,918             | 0                  |
| DP20270 | Butterstile Primary            | 1,809,259            | 211,123              | 11.67%               | 162,833            | 48,290             |
| DP20290 | Mersey Drive Community Primary | 1,318,795            | 201,037              | 15.24%               | 118,692            | 82,346             |
| DP20300 | Ribble Drive Community Primary | 1,076,653            | 150,568              | 13.98%               | 96,899             | 53,669             |
| DP20320 | Greenmount Primary             | 1,014,366            | 24,602               | 2.43%                | 91,293             | 0                  |
| DP20360 | Cams Lane Primary              | 973,737              | 77,798               | 7.99%                | 87,636             | 0                  |
| DP20370 | Heaton Park Primary            | 1,855,472            | 158,959              | 8.57%                | 166,992            | 0                  |
| DP20380 | Park View Primary              | 1,954,309            | 193,387              | 9.90%                | 175,888            | 17,499             |
| DP20390 | Sedgley Park Community Primary | 1,455,114            | 35,329               | 2.43%                | 130,960            | 0                  |
| DP20410 | Whitefield Community Primary   | 946,130              | 47,329               | 5.00%                | 85,152             | 0                  |

| 2019/20<br>Funding | 2019/20<br>Actual | 2019/20<br>Balance £ | 2019/20<br>Balance<br>% | Above<br>Threshold | Variance<br>to 2019/20 | %<br>Variance | Decreased<br>in-year | Increased<br>in-year |  |
|--------------------|-------------------|----------------------|-------------------------|--------------------|------------------------|---------------|----------------------|----------------------|--|
| 5,273,233          | 5,175,680         | 97,553               | 1.85%                   | 0                  | 76,003                 | 78%           |                      | 1                    |  |
| 1,091,214          | 1,002,308         | 88,905               | 8.15%                   | 23,433             | 23,267                 | 26%           |                      | 1                    |  |
| 5,278,460          | 4,777,116         | 501,344              | 9.50%                   | 184,637            | 349,392                | 70%           |                      | 1                    |  |
| 5,119,513          | 4,822,871         | 296,641              | 5.79%                   | 0                  | 61,400                 | 21%           |                      | 1                    |  |
| 4,843,292          | 4,640,435         | 202,857              | 4.19%                   | 0                  | 262,370                | 129%          |                      | 1                    |  |
| 4,172,087          | 3,878,658         | 293,429              | 7.03%                   | 43,104             | 239,690                | 82%           |                      | 1                    |  |
| 5,109,416          | 5,264,117         | -154,700             | -3.03%                  | 0                  | 317,383                | 205%          |                      | 1                    |  |
| 5,590,870          | 5,333,496         | 257,374              | 4.60%                   | 0                  | 459,599                | 179%          |                      | 1                    |  |
| 613,953            | 579,662           | 34,291               | 5.59%                   | 0                  | 45,524                 | 133%          |                      | 1                    |  |
| 1,224,066          | 1,125,593         | 98,472               | 8.04%                   | 0                  | 28,051                 | 28%           |                      | 1                    |  |
| 1,028,037          | 922,341           | 105,696              | 10.28%                  | 13,173             | 23,228                 | 22%           |                      | 1                    |  |
| 1,103,856          | 1,070,802         | 33,053               | 2.99%                   | 0                  | 35,818                 | 108%          |                      | 1                    |  |
| 1,384,589          | 1,327,819         | 56,770               | 4.10%                   | 0                  | 26,633                 | 47%           |                      | 1                    |  |
| 1,417,255          | 1,377,306         | 39,949               | 2.82%                   | 0                  | -8,378                 | -21%          | 1                    |                      |  |
| 970,824            | 817,099           | 153,725              | 15.83%                  | 66,351             | -49,156                | -32%          | 1                    |                      |  |
| 973,894            | 961,335           | 12,559               | 1.29%                   | 0                  | 2,041                  | 16%           |                      | 1                    |  |
| 841,182            | 832,155           | 9,027                | 1.07%                   | 0                  | 22,807                 | 253%          |                      | 1                    |  |
| 1,799,326          | 1,659,925         | 139,401              | 7.75%                   | 0                  | 71,722                 | 51%           |                      | 1                    |  |
| 1,401,801          | 1,241,576         | 160,225              | 11.43%                  | 34,063             | 40,813                 | 25%           |                      | 1                    |  |
| 1,063,297          | 927,629           | 135,668              | 12.76%                  | 39,971             | 14,900                 | 11%           |                      | 1                    |  |
| 957,566            | 936,830           | 20,736               | 2.17%                   | 0                  | 3,865                  | 19%           |                      | 1                    |  |
| 992,553            | 945,209           | 47,344               | 4.77%                   | 0                  | 30,454                 | 64%           |                      | 1                    |  |
| 1,855,023          | 1,730,060         | 124,963              | 6.74%                   | 0                  | 33,996                 | 27%           |                      | 1                    |  |
| 1,822,227          | 1,711,901         | 110,326              | 6.05%                   | 0                  | 83,061                 | 75%           |                      | 1                    |  |
| 1,183,436          | 1,252,080         | -68,645              | -5.80%                  | 0                  | 103,973                | 151%          |                      | 1                    |  |
| 860,312            | 810,576           | 49,736               | 5.78%                   | 0                  | -2,407                 | -5%           | 1                    |                      |  |

| Costc   | School Name                            | 2020/21<br>Funding £ | 2020/21<br>Balance £ | 2020/21<br>Balance % | 6% 9%<br>Threshold | Above<br>Threshold |
|---------|--|----------------------|----------------------|----------------------|--------------------|--------------------|
| DP20420 | Holcombe Brook Primary                 | 1,200,097            | 48,318               | 4.03%                | 108,009            | 0                  |
| DP20450 | Chapelfield Primary                    | 1,412,304            | 40,931               | 2.90%                | 127,107            | 0                  |
| DP20460 | Hollins Grundy Primary                 | 934,158              | 46,599               | 4.99%                | 84,074             | 0                  |
| DP20480 | Springside Primary                     | 1,149,345            | 53,128               | 4.62%                | 103,441            | 0                  |
| DP30060 | St Peter's C of E Primary              | 1,095,780            | 77,175               | 7.04%                | 98,620             | 0                  |
| DP30150 | St Margaret's C of E Primary           | 1,065,783            | 110,102              | 10.33%               | 95,920             | 14,181             |
| DP30160 | Christ Church Ainsworth C of E Primary | 1,164,282            | 109,838              | 9.43%                | 104,785            | 5,053              |
| DP30170 | All Saints C of E Primary Stand        | 1,092,694            | 104,823              | 9.59%                | 98,342             | 6,481              |
| DP30180 | St Andrew's C of E Primary Ramsbottom  | 1,176,257            | -13,756              | -1.17%               | 105,863            | 0                  |
| DP30190 | Summerseat Methodist Primary           | 329,892              | 57,304               | 17.37%               | 29,690             | 27,614             |
| DP33030 | St Paul's C of E Primary Bury          | 1,374,082            | 145,415              | 10.58%               | 123,667            | 21,747             |
| DP33200 | Guardian Angels RC Primary Bury        | 1,063,964            | 69,514               | 6.53%                | 95,757             | 0                  |
| DP33240 | St Marie's RC Primary Bury             | 1,161,042            | 194,718              | 16.77%               | 104,494            | 90,224             |
| DP33260 | St Joseph and St Bede RC Primary       | 1,603,754            | 147,074              | 9.17%                | 144,338            | 2,736              |
| DP33280 | Our Lady of Lourdes RC Primary         | 963,108              | 96,452               | 10.01%               | 86,680             | 9,772              |
| DP33300 | Emmanuel Holcombe C of E Primary       | 536,594              | 44,720               | 8.33%                | 48,293             | 0                  |
| DP33320 | St Mary's C of E Primary Hawkshaw      | 474,705              | 12,722               | 2.68%                | 42,723             | 0                  |
| DP33340 | St Mary's C of E Aided Primary         | 1,013,456            | 123,086              | 12.15%               | 91,211             | 31,875             |
| DP33350 | St Joseph's RC Primary Ramsbot         | 967,524              | 77,703               | 8.03%                | 87,077             | 0                  |
| DP33360 | Holly Mount RC Primary Bury            | 1,230,039            | 131,298              | 10.67%               | 110,704            | 20,594             |
| DP33370 | Our Lady of Grace RC Primary           | 1,610,469            | 125,045              | 7.76%                | 144,942            | 0                  |
| DP33410 | St Bernadette's RC Primary Whitefield  | 1,400,784            | 49,484               | 3.53%                | 126,071            | 0                  |
| DP33430 | St Michael's RC Primary Whitefield     | 1,067,374            | 49,980               | 4.68%                | 96,064             | 0                  |
| DP33460 | St Andrew's C of E Primary Radcliffe   | 1,061,465            | 92,950               | 8.76%                | 95,532             | 0                  |
| DP33480 | St Hilda's C of E Primary              | 859,092              | 87,899               | 10.23%               | 77,318             | 10,581             |
| DP33490 | Bury and Whitefield Jewish Primary     | 692,032              | -36,260              | -5.24%               | 62,283             | 0                  |

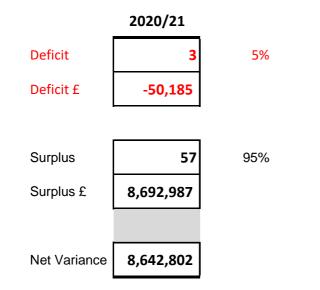
| 2019/20<br>Funding | 2019/20<br>Actual | 2019/20<br>Balance £ | 2019/20<br>Balance<br>% | Above<br>Threshold | Variance<br>to 2019/20 | %<br>Variance | Decreased<br>in-year | Increased<br>in-year |  |
|--------------------|-------------------|----------------------|-------------------------|--------------------|------------------------|---------------|----------------------|----------------------|--|
| 1,173,791          | 1,121,907         | 51,884               | 4.42%                   | 0                  | -3,566                 | -7%           | 1                    |                      |  |
| 1,337,378          | 1,303,268         | 34,110               | 2.55%                   | 0                  | 6,821                  | 20%           |                      | 1                    |  |
| 892,867            | 878,502           | 14,365               | 1.61%                   | 0                  | 32,234                 | 224%          |                      | 1                    |  |
| 1,124,462          | 1,098,307         | 26,155               | 2.33%                   | 0                  | 26,973                 | 103%          |                      | 1                    |  |
| 1,098,353          | 1,042,415         | 55,938               | 5.09%                   | 0                  | 21,237                 | 38%           |                      | 1                    |  |
| 1,037,341          | 986,996           | 50,345               | 4.85%                   | 0                  | 59,756                 | 119%          |                      | 1                    |  |
| 1,117,332          | 1,050,759         | 66,573               | 5.96%                   | 0                  | 43,266                 | 65%           |                      | 1                    |  |
| 1,125,566          | 1,082,142         | 43,424               | 3.86%                   | 0                  | 61,399                 | 141%          |                      | 1                    |  |
| 1,064,907          | 1,066,789         | -1,882               | -0.18%                  | 0                  | -11,874                | -631%         | 1                    |                      |  |
| 510,284            | 462,802           | 47,482               | 9.31%                   | 1,557              | 9,822                  | 21%           |                      | 1                    |  |
| 1,189,473          | 1,317,697         | -128,224             | -10.78%                 | 0                  | 273,638                | 213%          |                      | 1                    |  |
| 1,017,021          | 1,008,164         | 8,857                | 0.87%                   | 0                  | 60,657                 | 685%          |                      | 1                    |  |
| 1,055,058          | 968,739           | 86,319               | 8.18%                   | 0                  | 108,399                | 126%          |                      | 1                    |  |
| 1,557,140          | 1,407,525         | 149,615              | 9.61%                   | 9,473              | -2,542                 | -2%           | 1                    |                      |  |
| 982,947            | 916,985           | 65,962               | 6.71%                   | 0                  | 30,490                 | 46%           |                      | 1                    |  |
| 492,018            | 461,059           | 30,959               | 6.29%                   | 0                  | 13,761                 | 44%           |                      | 1                    |  |
| 488,383            | 464,272           | 24,111               | 4.94%                   | 0                  | -11,389                | -47%          | 1                    |                      |  |
| 993,762            | 902,308           | 91,454               | 9.20%                   | 2,015              | 31,632                 | 35%           |                      | 1                    |  |
| 999,442            | 917,340           | 82,102               | 8.21%                   | 0                  | -4,400                 | -5%           | 1                    |                      |  |
| 1,262,944          | 1,152,541         | 110,403              | 8.74%                   | 0                  | 20,895                 | 19%           |                      | 1                    |  |
| 1,577,887          | 1,514,396         | 63,490               | 4.02%                   | 0                  | 61,555                 | 97%           |                      | 1                    |  |
| 1,223,172          | 1,267,069         | -43,898              | -3.59%                  | 0                  | 93,382                 | 213%          |                      | 1                    |  |
| 1,091,224          | 1,027,039         | 64,185               | 5.88%                   | 0                  | -14,204                | -22%          | 1                    |                      |  |
| 1,102,441          | 969,722           | 132,719              | 12.04%                  | 33,500             | -39,769                | -30%          | 1                    |                      |  |
| 888,773            | 814,405           | 74,368               | 8.37%                   | 0                  | 13,531                 | 18%           |                      | 1                    |  |
| 752,830            | 752,723           | 108                  | 0.01%                   | 0                  | -36,368                | -33780%       | 1                    |                      |  |

| Costc   | School Name                         | 2020/21<br>Funding £ | 2020/21<br>Balance £ | 2020/21<br>Balance % | 6% 9%<br>Threshold | Above<br>Threshold |
|---------|-------------------------------------|----------------------|----------------------|----------------------|--------------------|--------------------|
| DP33500 | St Mary's RC Primary Radcliffe      | 1,832,314            | 70,688               | 3.86%                | 164,908            | 0                  |
| DP33510 | St Stephen's C of E Primary         | 1,288,005            | 66,203               | 5.14%                | 115,920            | 0                  |
| DP33520 | St John with St Mark C of E Primary | 1,611,926            | 154,225              | 9.57%                | 145,073            | 9,152              |
| DP33530 | St Luke C of E Primary              | 2,052,233            | 2,277                | 0.11%                | 184,701            | 0                  |
| DP52000 | Peel Brow                           | 715,850              | -168                 | -0.02%               | 64,427             | 0                  |
| DS11000 | Secondary Pupil Referral Unit       | 2,449,252            | 173,168              | 7.07%                | 220,433            | 0                  |
| DS70090 | Cloughside                          | 1,257,072            | 431,421              | 34.32%               | 113,136            | 318,285            |
| DS70100 | Millwood Primary Special            | 4,757,130            | 758,196              | 15.94%               | 428,142            | 330,054            |
|         |                                     | 100,031,038          | 8,845,022            | 8.84%                | 7,983,893          | 2,699,587          |

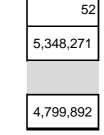
| 2019/20<br>Funding | 2019/20<br>Actual | 2019/20<br>Balance £ | 2019/20<br>Balance<br>% | Above<br>Threshold | Variance<br>to 2019/20 | %<br>Variance | Decreased<br>in-year | Increased<br>in-year |  |
|--------------------|-------------------|----------------------|-------------------------|--------------------|------------------------|---------------|----------------------|----------------------|--|
| 1,872,686          | 1,741,018         | 131,668              | 7.03%                   | 0                  | -60,980                | -46%          | 1                    |                      |  |
| 1,156,580          | 1,129,783         | 26,796               | 2.32%                   | 0                  | 39,407                 | 147%          |                      | 1                    |  |
| 1,465,431          | 1,373,364         | 92,067               | 6.28%                   | 0                  | 62,158                 | 68%           |                      | 1                    |  |
| 1,849,552          | 1,878,783         | -29,232              | -1.58%                  | 0                  | 31,509                 | 108%          |                      | 1                    |  |
| 699,434            | 723,320           | -23,886              | -3.41%                  | 0                  | 23,717                 | 99%           |                      | 1                    |  |
| 2,327,055          | 2,424,969         | -97,914              | -4.21%                  | 0                  | 271,082                | 277%          |                      | 1                    |  |
| 1,573,105          | 1,137,777         | 435,328              | 27.67%                  | 293,748            | -3,907                 | -1%           | 1                    |                      |  |
| 4,474,008          | 4,137,141         | 336,867              | 7.53%                   | 0                  | 421,329                | 125%          |                      | 1                    |  |
| 100,545,926        | 95,626,607        | 4,919,320            | 4.89%                   | 745,024            | 3,925,702              | 80%           | 13                   | 47                   |  |

| 1  | 100% | 613,953     | 579,662    | 34,291    | 5.6% | 0  | 45,524    | 133% |    | 1  | 100% |
|----|------|-------------|------------|-----------|------|----|-----------|------|----|----|------|
| 19 | 40%  | 55,079,721  | 52,452,377 | 2,627,345 | 4.8% | 8  | 1,402,570 | 53%  | 12 | 36 | 75%  |
| 7  | 88%  | 36,478,085  | 34,894,681 | 1,583,404 | 4.3% | 3  | 1,789,104 | 113% | 0  | 8  | 100% |
| 2  | 67%  | 8,374,167   | 7,699,887  | 674,281   | 8.1% | 1  | 688,504   | 102% | 1  | 2  | 67%  |
| 29 | 48%  | 100,545,926 | 95,626,607 | 4,919,320 | 4.9% | 12 | 3,925,702 | 80%  | 13 | 47 | 78%  |

| 1  | Nursery School                  | 700,413     | 79,814    | 11.40% |
|----|---------------------------------|-------------|-----------|--------|
| 48 | Primary School                  | 56,903,833  | 4,029,915 | 7.08%  |
| 8  | Secondary Schools               | 33,963,338  | 3,372,508 | 9.93%  |
| 3  | Special Schools (including PRU) | 8,463,454   | 1,362,785 | 16.10% |
| 60 | Maintained                      | 100,031,038 | 8,845,022 | 8.84%  |









Total

-----

2019/20

-548,380

